Datasheet - AV 18LX30U 45 GR.N

Door locking devices / AV 18





(Minor differences between the printed image and the original product may

- · left-hand model
- for 1-leaf doors
- · without Fail-safe locking system
- Metal enclosure
- for elevator plants without passenger transportation
- Manual release by means of M5 triangular key

Ordering details

Product type description

Article number EAN Code

eCl@ss

AV 18LX30U 45 GR.N

101087151

4030661017150

27-27-26-03

Approval

Approval



Global Properties

Permanent light

Standards

Compliance with the Directives (Y/N) € €

Suitable for safety functions (Y/N)

Mounting

Number of door leafs

Materials

- Material of the housings

- Material of the contacts

- Locking bolt material

Weight

Latching bolt bevelling

AV 18

EN 81-20, EN 81-50

Yes

Yes

rear-side mounting holes

1

light alloy die-casting

Silver Brass 640

45 bottom

Mechanical data

Cable entry

Design of actuating element

With fail-safe locking system (Y/N)

Manual release (Y/N)

Orientation / Alignment

without cable gland

Pull strap

left-hand model

No

Yes

Ambient conditions

Ambient temperature	
- Min. environmental temperature	-15
- Max. environmental temperature	+70
Protection class	IP20

Electrical data

Design of control element	Opener (NC)
Switching principle	Slow action
- positive break NC contact $igoplus$	
Number of auxiliary contacts	0
Number of safety contacts	1
Rated impulse withstand voltage	6
Rated insulation voltage	400
Thermal test current	10 A
Utilisation category	AC-15: 230 V / 2 A, DC-13: 200 V / 2 A
Max. fuse rating	6 A (slow blow)

Dimensions

Dimensions	
- Width	165
- Height	80
- Depth	37.5
Dimensions of the latching bolt	
- Diameter of the latching bolt	18
- X-dimension of the latching bolt	30

X-dimension of the latching bolt: notice

The overall latching bolt length is the result of the prescribed insertion depth of the latching bolt into the door leaf of 21 mm and the X-dimension. The X-dimension is the distance between the enclosure bottom of the door

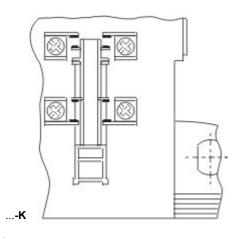
locking and the door top.

Accessories

notice	Manual release using triangular key M5 available as accessory
notice	Solenoid SOL-AV15/AV18 for electrical actuation available as accessory

Ordering suffix

The applicable ordering suffix is added at the end of the part number of the safety switch. Order example: AV 18LX30U 45 GR.N-K



The auxiliary contact K shows the top position of the switch. This enables detecting which guard is unlocked. It is always the top contact.

additional front-side M8 mounting holes

Ordering code

...-GB215

AV 18(1)(2)(3)(4)(5)(6)(7) 45 GR.N(8)

(1)

L left-hand model R right-hand model

(2)

without

H Roller H65
H92
H105
Roller H92
Bearing block B
Bearing block B2

(3)

withoutwithout Auxiliary contactKwith Auxiliary contact

(4)

withoutProtection class IP20IP41Protection class IP41

(5) without

withoutwithout cable glandE4cable gland M20E1Cable entry

(6)

X... = 11, 5, 20, 30, 40, 45 mm

(7)

 $\mbox{\bf U}$ $\mbox{\bf 45}^{\circ}$ bottom $\mbox{\bf D}$ $\mbox{\bf 45}^{\circ}$ cover-side $\mbox{\bf L/R}$ $\mbox{\bf 45}^{\circ}$ 1 x left / 1 x right,

(8)

GB215

Documents

Operating instructions and Declaration of conformity (nl) 435 kB, 26.06.2018

Code: mrl_av15_nl

Operating instructions and Declaration of conformity (pt) 419 kB, 08.03.2017

Code: mrl_av15_pt

Operating instructions and Declaration of conformity (pl) 433 kB, 17.02.2017

Code: mrl_av15_pl

Operating instructions and Declaration of conformity (de) 404 kB, 06.12.2016

Code: mrl_av15_de

Operating instructions and Declaration of conformity (es) 418 kB, 12.01.2017

Code: mrl_av15_es

Operating instructions and Declaration of conformity (cn) 501 kB, 11.05.2017

Code: mrl_av15_cn

Operating instructions and Declaration of conformity (en) 616 kB, 18.10.2016

Code: mrl_av15_en

Operating instructions and Declaration of conformity (it) 418 kB, 12.01.2017

Code: mrl_av15_it

Operating instructions and Declaration of conformity (fr) 422 kB, 12.01.2017

Code: mrl_av15_fr

Operating instructions and Declaration of conformity (jp) 506 kB, 22.08.2017

Code: mrl_av15_jp

BG-test certificate (en) 244 kB, 12.05.2016

Code: _av18p02

BG-test certificate (de) 250 kB, 12.05.2016

Code: _av18p01

CCC certification (en) 2 MB, 29.10.2018

Code: q_av1p02

CCC certification (cn) 2 MB, 29.10.2018

Code: q_av1p03

EAC certification (ru) 2 MB, 03.12.2018

Code: q_0010p17_ru

notice (es) 1 MB, 09.02.2012

Code: s_aufp01_es

notice (en) 487 kB, 09.02.2012

Code: s_aufp01_en

notice (fr) 1 MB, 09.02.2012

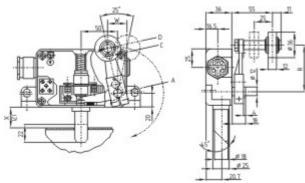
Code: s_aufp01_fr

notice (it) 1 MB, 09.02.2012

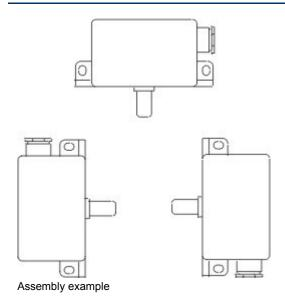
Code: s_aufp01_it

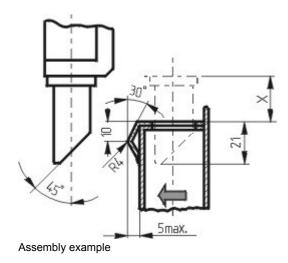
notice (de) 1 MB, 09.02.2012

Images



Dimensional drawing (basic component)





K.A. Schmersal GmbH & Co. KG, Möddinghofe 30, D-42279 Wuppertal The data and values have been checked throroughly. Technical modifications and errors excepted. Generiert am 13.02.2019 - 12:59:35h Kasbase 3.3.0.F.64I