13.02.2019

12:59:45h

# Datasheet - AV 18RX30U 45 GR.N

Door locking devices / AV 18





S SCHMERSAL

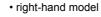
(Minor differences between the printed image and the original product may exist!)

# **Ordering details**

Product type description Article number EAN Code eCl@ss

# Approval

Approval



- for 1-leaf doors
- without Fail-safe locking system
- · Metal enclosure
- for elevator plants without passenger transportation
- Manual release by means of M5 triangular key

AV 18RX30U 45 GR.N 101087150 4030661016603 27-27-26-03



### **Global Properties**

Permanent light	AV 18
Standards	EN 81-20, EN 81-50
Compliance with the Directives (Y/N) CE	Yes
Suitable for safety functions (Y/N)	Yes
Mounting	rear-side mounting holes
Number of door leafs	1
Materials	
- Material of the housings	light alloy die-casting
- Material of the contacts	Silver
- Locking bolt material	Brass
Weight	655
Latching bolt bevelling	45 bottom

# **Mechanical data**

Cable entry	without cable gland
notice	Graphic representation: left-hand model mirror image
Design of actuating element	Pull strap
Orientation / Alignment	right-hand model

No Yes

Ambient temperature	
- Min. environmental temperature	-15
- Max. environmental temperature	+70
Protection class	IP20

# **Electrical data**

Opener (NC)
Slow action
0
1
6
400
10 A
AC-15: 230 V / 2 A,
DC-13: 200 V / 2 A
6 A (slow blow)

# Dimensions

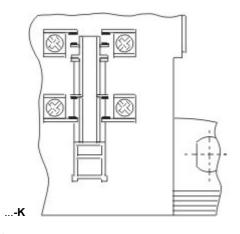
Dimensions	
- Width	165
- Height	80
- Depth	37.5
Dimensions of the latching bolt	
- Diameter of the latching bolt	18
- X-dimension of the latching bolt	30
notice	X-dimension of the latching bolt: The overall latching bolt length is the result of the prescribed insertion depth of the latching bolt into the door leaf of 21 mm and the X-dimension. The X-dimension is the distance between the enclosure bottom of the door locking and the door top.

#### Accessories

notice	Manual release using triangular key M5 available as accessory
notice	Solenoid SOL-AV15/AV18 for electrical actuation available as accessory

# Ordering suffix

The applicable ordering suffix is added at the end of the part number of the safety switch. Order example: AV 18RX30U 45 GR.N-K



The auxiliary contact K shows the top position of the switch. This enables detecting which guard is unlocked. It is always the top contact.

additional front-side M8 mounting holes

...-GB215

# Ordering code

# AV 18(1)(2)(3)(4)(5)(6)(7) 45 GR.N(8)

(1)	
L	left-hand model
R	right-hand model
(2)	
without	
н	Roller H65
H92	Roller H92
H105	Roller H105
В	Bearing block B
B2	Bearing block B2
(3)	
without	without Auxiliary contact
к	with Auxiliary contact
(4)	
without	Protection class IP20
IP41	Protection class IP41
(5)	
without	without cable gland
E4	cable gland M20
E1	Cable entry
(6)	
X	= 11, 5, 20, 30, 40, 45 mm
(7)	
U	45° bottom
D	45° cover-side
L/R	45° 1 x left / 1 x right,
(8)	
GB215	

#### **Documents**

**Operating instructions and Declaration of conformity** (pt) 419 kB, 08.03.2017 Code: mrl\_av15\_pt

**Operating instructions and Declaration of conformity** (pl) 433 kB, 17.02.2017 Code: mrl\_av15\_pl

**Operating instructions and Declaration of conformity** (de) 404 kB, 06.12.2016 Code: mrl\_av15\_de

**Operating instructions and Declaration of conformity** (es) 418 kB, 12.01.2017 Code: mrl\_av15\_es

**Operating instructions and Declaration of conformity** (cn) 501 kB, 11.05.2017 Code: mrl\_av15\_cn

**Operating instructions and Declaration of conformity** (en) 616 kB, 18.10.2016 Code: mrl\_av15\_en

**Operating instructions and Declaration of conformity** (it) 418 kB, 12.01.2017 Code: mrl\_av15\_it

**Operating instructions and Declaration of conformity** (fr) 422 kB, 12.01.2017 Code: mrl\_av15\_fr

**Operating instructions and Declaration of conformity** (jp) 506 kB, 22.08.2017 Code: mrl\_av15\_jp

**BG-test certificate** (en) 244 kB, 12.05.2016 Code: \_av18p02

**BG-test certificate** (de) 250 kB, 12.05.2016 Code: \_av18p01

CCC certification (en) 2 MB, 29.10.2018 Code: q\_av1p02

CCC certification (cn) 2 MB, 29.10.2018 Code: q\_av1p03

EAC certification (ru) 2 MB, 03.12.2018 Code: q\_0010p17\_ru

**notice** (es) 1 MB, 09.02.2012 Code: s\_aufp01\_es

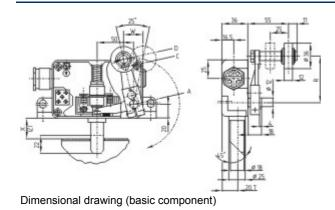
**notice** (en) 487 kB, 09.02.2012 Code: s\_aufp01\_en

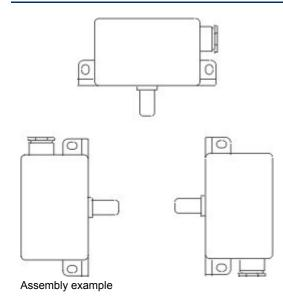
**notice** (fr) 1 MB, 09.02.2012 Code: s\_aufp01\_fr

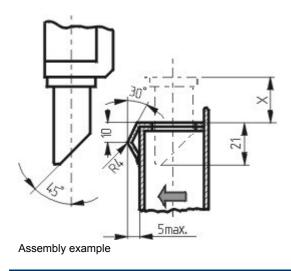
**notice** (it) 1 MB, 09.02.2012 Code: s\_aufp01\_it

notice (de) 1 MB, 09.02.2012

# Images







K.A. Schmersal GmbH & Co. KG, Möddinghofe 30, D-42279 Wuppertal The data and values have been checked throroughly. Technical modifications and errors excepted. Generiert am 13.02.2019 - 12:59:45h Kasbase 3.3.0.F.64I