

ITEM 156540 LCA-4TR-40-760-AP-156540

| Description | Technical data | Accessories | Downloads | |
|-------------|----------------|-------------|-----------|--|
| | | 5 | | |
| | ER | EUCHNER | | |
| | EUCHNER | EUCH | | |
| | | | | |
| | | | | |
| | | | | |
| | | | | |
| | | | | |
| | | li sat | | |
| | | | | |

Features

- Resolution 40 mm
- Protective field height 760 mm
- Range 12 m
- > With plug connector M12
- Two safety outputs (OSSD)
- Installation material is included with the product

Protective function



Figure
hand protection

LED function display



Transmitter



> Figure Receiver

LED OKNormal operationLED ERRORFault stateLED STOPStop stateLED TESTTest functionLED STARTStart/restart

Pin assignment transmitter

| Plug connector (view of connection side) | Pin | Designation | Function | Conductor coloring of connection cable | |
|--|-----|-------------|--|---|--|
| 2 1 | 1 | 24 V DC | Operating voltage, 24 V DC | BN | |
| 3 4 2 | 2 | RANGE 0 | Device configuration, corresponds to the standard EN 61131-2 | WH | |
| | 3 | 0 V DC | Operating voltage, 0 V DC | BU | |
| - | 4 | RANGE 1 | Device configuration, corresponds to the standard EN 61131-2 | ВК | |
| | 5 | FE | Function earth (must be connected to meet the EMC requirements) | GY | |

Connector assignment receiver

| Plug connector (view of connection side) | Pin | Designation | Function | Conductor coloring of connection cable | |
|--|-----|---------------|--|---|--|
| 2 8 1 | 1 | FO1A | Safety output, channel 1 | WH | |
| 3 . 7 | 2 | 24 V DC | Operating voltage, 24 V DC | BN | |
| | | FO1B | Safety output, channel 2 | GN | |
| | | K1_K2/RESTART | Feedback external contactors | YE | |
| | 5 | SEL_A | Device configuration | GY | |
| | 6 | SEL_B | Device configuration | РК | |
| | 7 | 0 V DC | Operating voltage, 0 V DC | BU | |
| 8 | | FE | Function earth (must be connected to meet the EMC requirements) | RD | |

Approvals



Mechanical values and environment

| Number of safety outputs | 2 Static, self-monitoring PNP safety outputs ^[1] |
|-------------------------------------|---|
| Resolution | 40 mm |
| Height of the protective field | 760 mm |
| Height of the sensor | 813 mm |
| Maximum length of connection cables | 100 m |
| Range of the protective field | 12000 mm |
| Dimensions | 28x30 mm ^[2] |
| Ambient temperature | -30 55 °C |
| Degree of protection | IP 65 / IP 67 |
| Installation position | Any ^[3] |
| Reaction time | 8 ms |
| Connection | Plug connector M12 (5-pin transmitter / 8-pin receiver) |
| | |

Electrical connection ratings

Cascadable

No

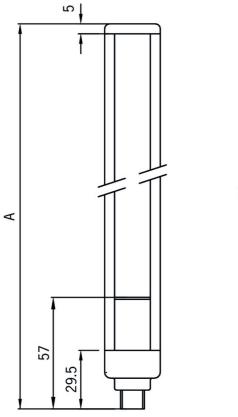
| Muting possible | In combination with external sensors and an evaluation unit |
|----------------------|---|
| Operating voltage DC | 24 V DC -20% +20% |
| Current consumption | 400 mA |
| Power consumption | |
| Transmitter | 1 W |
| Receiver | 2 W |
| LED indicator | Yes ^[4] |

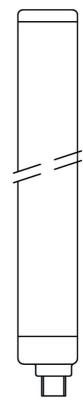
Reliability values acc. to EN ISO 13849-1

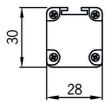
| ESPE type | 4 [5] |
|------------------------|--------------------------------|
| Performance Level | PL e [6] |
| PFHD | 1,16×10 ⁻⁸ |
| Safety Integrity Level | SIL 3 / SILCL 3 ^[7] |
| Mission time | 20 у |

- $\ensuremath{^{[1]}}$ With short circuit and overload protection
- [2] In cross-section
- [3] Optional: adjustable holders
- [4] Self-diagnostics and status
- [5] Acc. to EN 61496-1
- [6] acc. to EN ISO 13849-1
- [7] According to IEC 61508-1...4 / IEC 62061

Dimension drawing



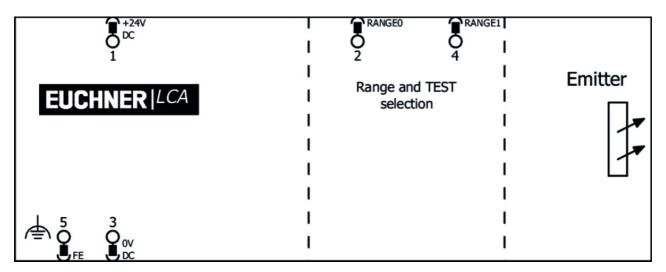




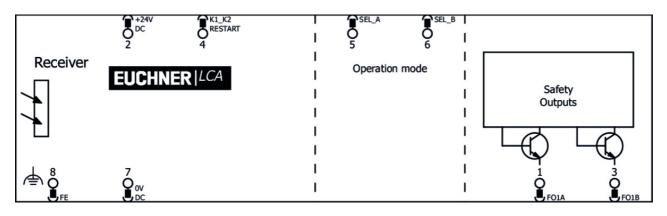
Legende

A = Height of the sensor (see technical data)

Wiring diagram transmitter



Wiring diagram receiver



Mounting accessories

Socket for mounting pillars 202 x 224 x 55 mm



156884 AM-OS-P-AA-156884

Features

- > Socket for mounting pillars
- > Spring-mounted floor plate made of steel
- Improved compensation of unevenness
- Adjustable via adjusting screws
- > Height 55 mm

Socket for mounting pillars 202 x 224 x 34 mm



156885 AM-OS-P-AB-156885

Features

- > Socket for mounting pillars
- > Adjustable via adjusting screws
- > Height 34 mm

Mounting pillar for protective field heights from 760 - 1060 mm or 3 - 4 beam light grids

156887 AM-OS-C-A1-1200-156887

Features

- > Mounting pillar for light grids and light curtains LCA
- > For protective field heights from 760 1060 mm or 3 4 beams
- > Protects against damage
- > Straightforward adjustment using spherical circular level in the cover

Mounting pillar with cable gland for protective field heights from 760 - 1060 mm or 3 - 4 beam light grids



156891 AM-OS-C-A1-M-1200-156891

- Features
- > Mounting pillar for light grids and light curtains LCA
- > For protective field heights from 760 1060 mm or for 3 4 beams
- > With integrated cable gland PG11
- > Protects against damage

> Straightforward adjustment using spherical circular level in the cover

8 x vibration damper for protective field heights from 310 - 1,060 mm



156917 AM-OS-D-V08-156917

Features

- > Vibration damper for light grids and light curtains LCA
- > For protective field heights 310 1060 mm
- > Packaging unit 8 pcs.
- > For reducing vibration
- > Protects against damage
- > Installation either on the product or on mounting pillar

4 x adjustable holder



156919 AM-OS-B-A1-V04-156919

Features

- > Set of 4 holders for light grids and light curtains LCA
- > For protective field heights up to 1210 mm
- > Adjustable horizontally / vertically
- Quick mount using two screws
- > Can be mounted directly on LCA

4 x adjustable holder 180°



156921 AM-OS-B-A2-V04-156921

- Features
- > Set of 4 holders for light grids and light curtains LCA
- > Can be rotated by 180°
- > Adjustable horizontally / vertically
- > Quick mount using two screws
- > Can be mounted directly on LCA

Function expansion

Mounting pillar with deflection mirror for protective field heights from 760 - 910 mm or for 3 beam light grids

156895 AE-OS-SC-1200-156895

Features

- > Mounting pillar with deflection mirror for light grids and light curtains LCA
- > For protective field heights from 760 910 mm or for 3 beams
- > Protects against damage
- > Straightforward adjustment using spherical circular level in the cover

Deflection mirror for protective field height 760 mm

156907 AE-OS-S-760-156907

Features

- > Deflection mirror with adjustable holder for light curtains LCA
- > For protective field height 760 mm

Miscellaneous accessories

Laser alignment aid



156915 AY-OS-LSR-156915

Features

- > Laser alignment aid for light grids and light curtains LCA
- > Light source: Laser diode wavelength 650 nm
- Laser class 2
- > Usable range 100 m
- > Straightforward clamping on the transmitter

Test rod Ø 40 mm



156924 AY-OS-FTR-40-156924

- Features
 - > Test rod for light curtains LCA
 - Used for function test
 -) Ø 40 mm
 - > Cylinder with matt surface

Connection material

Connection cable with straight plug connector M12, 5-pin, 5m



100183 C-M12F05-05X034PV05,0-MA-100183

- Features
 - > M12 female plug, 5-pin
 - > Straight plug connector
 - > PVC cable
 - > Cable length 5 m
 - > With flying lead



113620 C-M12F05-05X034PU05,0-MA-113620 ✓ Features

- > M12 female plug, 5-pin
- > Straight plug connector
- > PUR cable
- > Cable length 5 m
- > With flying lead

Connection cable with plug connector M12, 5-pin, 10m

100184 C-M12F05-05X034PV10,0-MA-100184

- Features
 - > M12 female plug, 5-pin
 - > Straight plug connector
 - > PVC cable
 - > Cable length 10 m

> With flying lead

Connection cable with plug connector M12, 5-pin, 20m



100185 C-M12F05-05X034PV20,0-MA-100185 ▼ Features

- M12 female plug, 5-pin
- > Straight plug connector
- > PVC cable
- > Cable length 20 m
- > With flying lead

Connection cable with straight plug connector M12, 5-pin, 10m



113640 C-M12F05-05X034PU10,0-MA-113640

- Features
 - > M12 female plug, 5-pin
 - Straight plug connector
 - > PUR cable
 - > Cable length 10 m
- > With flying lead

Connection cable with straight plug connector M12, 5-pin, 20 m



113682 C-M12F05-05X034PU20,0-MA-113682 ▼ Features

- M12 female plug, 5-pin
- Straight plug connector
- > PUR cable
- > Cable length 20 m
- > With flying lead

Connection cable with straight plug connector M12, 5-pin, 30 m



122784 C-M12F05-05X034PU30,0-MA-122784 ▼ Features

- > M12 female plug, 5-pin
- Straight plug connector
- > PUR cable
- > Cable length 30 m
- > With flying lead

Connection cable with 2 plug connectors M12, 5-pin, 5m



100180 C-M12F05-05X034PV05,0-M12M05-100180 ✓ Features

- > M12 female plug to M12 plug connector, 5-pin
- > Straight female plug and plug connector
- > PVC cable
- > Cable length 5 m



119932 C-M12F05-05X034PU05,0-M12M05-119932

Features

- > M12 female plug to M12 plug connector, 5-pin
- > Straight female plug and plug connector
- > PUR cable
- > Cable length 5 m

Connection cable with 2 plug connectors M12, 5-pin, 10m



100181 C-M12F05-05X034PV10,0-M12M05-100181

- Features
- > M12 female plug to M12 plug connector, 5-pin
- > Straight female plug and plug connector
- > PVC cable
- > Cable length 10 m



119947 C-M12F05-05X034PU10,0-M12M05-119947 ✓ Features

- > M12 female plug to M12 plug connector, 5-pin
- > Straight female plug and plug connector
- > PUR cable
- > Cable length 10 m

Connection cable with 2 plug connectors M12, 5-pin, 20m



100182 C-M12F05-05X034PV20,0-M12M05-100182 Features

- reatures
- > M12 female plug to M12 plug connector, 5-pin
- > Straight female plug and plug connector
- > PVC cable
- > Cable length 20 m



119971 C-M12F05-05X034PU20,0-M12M05-119971 ▼ Features

- > M12 female plug to M12 plug connector, 5-pin
- > Straight female plug and plug connector
- > PUR cable
- > Cable length 20 m

Connection cable with plug connector M12, 8-pin, 5m



100177 C-M12F08-08X025PV05,0-MA-100177

- M12 female plug, 8-pin
- Straight plug connector
- > PVC cable

Features

- > Cable length 5 m
- > With flying lead



- > M12 female plug, 8-pin
- > Straight plug connector
- > PUR cable
- > Cable length 5 m
- > With flying lead

Connection cable with plug connector M12, 8-pin, 10m



100178 C-M12F08-08X025PV10,0-MA-100178

Features

- > M12 female plug, 8-pin
- > Straight plug connector
- > PVC cable
- > Cable length 10 m
- > With flying lead



115113 C-M12F08-08X025PU10,0-MA-115113

- Features
 - > M12 female plug, 8-pin
 - Straight plug connector
 - > PUR cable
- > Cable length 10 m
- > With flying lead

Connection cable with plug connector M12, 8-pin, 20m



100179 C-M12F08-08X025PV20,0-MA-100179

- Features
 - > M12 female plug, 8-pin
 - > Straight plug connector
 - > PVC cable
 - > Cable length 20 m
 - > With flying lead



115114 C-M12F08-08X025PU20,0-MA-115114

Features

- > M12 female plug, 8-pin
- > Straight plug connector
- > PUR cable
- > Cable length 20 m
- > With flying lead

Connection cable with plug connector M12, 8-pin, 30m



115116 C-M12F08-08X025PV30,0-MA-115116 ▼ Features

- > M12 female plug, 8-pin
- > Straight plug connector
- > PVC cable
- > Cable length 30 m
- > With flying lead



115257 C-M12F08-08X025PU30,0-MA-115257

- FeaturesM12 female plug, 8-pin
 - Straight plug connector
 - > PUR cable
 - > Cable length 30 m
 - > With flying lead

Connection cable with 2 plug connectors M12, 1m



123430 C-M12M08-08X025PV01,0-M12F08-123430

Features

- > 8-pin M12 male plug, straight
- > 8-pin M12 female connector, straight
- > PVC cable
- > Cable length 1m

Connection cable with 2 plug connectors M12, 2m



123431 C-M12M08-08X025PV02,0-M12F08-123431

Features

- > 8-pin M12 male plug, straight
- > 8-pin M12 female connector, straight
- > PVC cable
- > Cable length 2m

Connection cable with 2 plug connectors M12, 5m



123432 C-M12M08-08X025PV05,0-M12F08-123432

Features

- > 8-pin M12 male plug, straight
- > 8-pin M12 female connector, straight
- > PVC cable
- > Cable length 5m

Connection cable with 2 plug connectors M12, 10m



123433 C-M12M08-08X025PV10,0-M12F08-123433

- Features
 - > 8-pin M12 male plug, straight
 - > 8-pin M12 female connector, straight
 - > PVC cable
 - > Cable length 10m

Instructions

Manual de instrucciones Barreras/cortinas fotoeléctricas LCA 4

| | Doc. no. | Version | Language | Download |
|--|----------|----------|----------|-----------------------|
| Betriebsanleitung Lichtgitter/ Lichtvorhänge LCA 4 Operating Instructions Light Grids/ Light Curtains LCA 4 | 2504709 | 02-02/18 | | <mark>™</mark> 5.2 MB |
| Mode d'emploi Barrières photoélectriques / rideaux lumineux LCA 4 | 2504709 | 02-02/18 | | 🔁 3.1 MB |
| Manual de instrucciones Barreras/cortinas fotoeléctricas LCA 4 | 2504709 | 02-02/18 | | 🔁 3.1 MB |

Catalogs

Light grids and light curtains LCA Barreras fotoeléctricas y cortinas fotoeléctricas LCA Barrières photoélectriques et rideaux lumineux LCA Lichtgitter und Lichtvorhänge LCA

| | Doc. no. | Version | Language | Download |
|--|----------|----------|----------|----------|
| Lichtgitter und Lichtvorhänge LCA | 157084 | 03-03/18 | | 🔀 2.5 MB |
| Barrières photoélectriques et rideaux lumineux LCA | 157086 | 03-03/18 | | 🔁 2.5 MB |
| Barreras fotoeléctricas y cortinas fotoeléctricas LCA | 157087 | 03-03/18 | 2 | 🔁 2.5 MB |
| Light grids and light curtains LCA | 157085 | 03-03/18 | | 🔁 2.5 MB |

Declaration of conformity

EU-Konformitätserklärung

| | Doc. no. | Version | Language | Download |
|--|----------|----------|----------|----------|
| EU-Konformitätserklärung Declaración UE de conformidad Déclaration UE de conformité Dichiarazione di conformità EU declaration of conformity | 2503625 | 02-08/17 | | 🔁 0.2 MB |