
# IPF ELECTRONIC

#### MW080100

### LINEAR AND ANGULAR MEASUREMENT • MAGNETIC

For length measurement, rotational speed or angle measurement, magnetic measuring systems are used. These systems operate in a way that the sensor moves without contact over a flexible magnetic tape, or it is situated above the rotating magnetized measuring wheel. The magnetic tape is applied to a 0.3mm thick steel strip and is located on the circumference of the various measuring wheels. The magnetization is carried out with defined pole pitches. By scanning of the magnetic poles an analog signal is generated, which is converted into digital square wave signals that can be processed by a downstream electronics and, if necessary, be displayed. The sensor detects the pitch of the strip and converts the information into a high-resolution path or rotation information. To read out the ma-



gnetic lines no direct contact is required. Magnetic sensors are insensitive to dirt, oils and moisture and relatively stable at shock and vibration. For users, this opens up a wide field of applications, e.g. for plants and systems in the timber industry, at linear axes, in outdoor areas or with machine tools.

# **MECHANICAL DATA**

Ambient temperature	-10 °C 70 °C
Cable length	2 m
Degree of protection (IP)	IP67
Housing material	Stainless steel
Length	58 mm
Material of cable sheath	PUR (Polyurethane)
Max. traverse speed	25 m/s
Sensor diameter	8 mm
Sensor length	58 mm
Shock resistance, acceleration	50 g
Shock resistance, pulse time	11 ms
Storage temperature	80 °C
Storage temperature	-30 °C
Thread length	35 mm
Thread pitch	0.5 mm
Thread size, metric	8
Vibration resistance, acceleration	10 g
Vibration resistance, frequency	50 Hz
ELECTRICAL DATA	
No-load current	20 mA
Number of pins	4
Rated operating voltage	24 V 24 V
Relative repeat accuracy	+-1 increment
Resolution	100 μm
Reverse polarity protection	Yes
Sensing range	0.1 mm 2 mm



## **ELECTRICAL DATA**

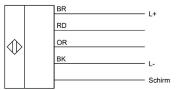
Type of electrical connection	Cable
Type of switching output	Push-pull level
Voltage type	DC

100 %

# **OTHER DATA**

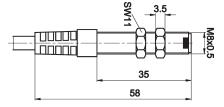
Relative air humidity

# CONNECTION



Colors: BN (brown), RD (red), OG (orange), BK (black) Functions: BN = L+, RD = A, OG = B, BK = GND

#### **DIMENSIONAL DRAWING**



#### **INSTALLATION**



Mounting / Installation may only be carried out by a qualified electrician!

# DISPOSAL



#### SAFETY WARNINGS

Before initial operation, please make sure to follow all safety instructions that may be provided in the product information!