



CV series High temperature glass

optical fibres

features

- Models with flexible fibre heads (with sleeve)
- Wide range of accessories (AF serie)
- IP67 protection degree
- SSF FS1 FX3 FX4 serie connectable
- Approvals: CE

web contents



- Application notes
- Photos
- Catalogue / Manuals

CE

ordering system

glass fibres up to 200°C

type	SSF (EX.G.=1)	FS1 (EX.G.=1)	FX3 (EX.G.=1)	FX4 (EX.G.=1)	Ø optical fibre core	free-cut	length ⁽²⁾	head shape	lenses	model ⁽¹⁾	
	50	50	150	150	1		1 - 2 m	M4		CV/CB1-**	
scanner	50 mm	50 mm	150 mm	150 mm				M4 + closus		CV/CB3 -**	
P/R	90 mm	90 mm	600 mm	900 mm		!		1 - 2 111	M4 + sleeve	-	CV/RB4 -**
F/I1	90 111111	90 111111	000 111111	900 11111				M4		CV/RB6 -**	

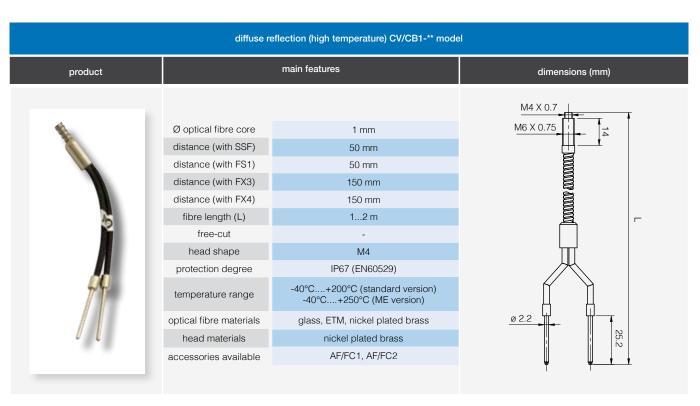
ordering system

glass fibres up to 250°C

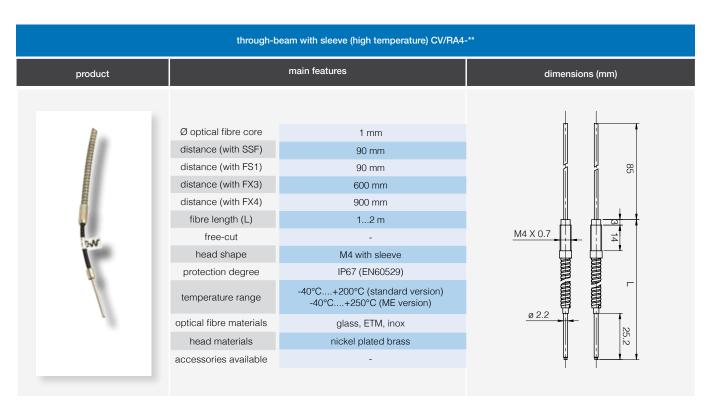
type	SSF (EX.G.=1)	FS1 (EX.G.=1)	FX3 (EX.G.=1)	FX4 (EX.G.=1)	F1	F2	F6	Ø optical fibre core	free-cut	length ⁽²⁾	head shape	lenses	model (1)	
	50	50	450	450		70							M4	CV/CB1-**ME
scanner	50 mm	50 mm	150 mm	150 mm	-	70	-	1		· 1 - 2 m	m M4 + sleeve		CV/CB3 -**ME	
P/R	90 mm	90 mm	600 mm	900 mm	410	200	800	'	-	1 - 2 111		-	CV/RB4 -**ME	
. /11	33 11111	00 111111	000 111111	-000 111111	110	200	550				M4		CV/RB6 -**ME	

 $^{^{(}j)}$ The last two bits of the code show the fibre length (in dm) $\,^{(2)}$ Standard length Special lengths are available on request.





	diffuse reflection with sleeve (high temperature) CV/CB3-** model							
product		main features	dimensions (mm)					
product	Ø optical fibre core distance (with SSF) distance (with FS1) distance (with FX3) distance (with FX4) fibre length (L) free-cut head shape protection degree temperature range optical fibre materials head materials	1 mm 50 mm 50 mm 150 mm 150 mm 150 mm 12 m - M4 with sleeve IP67 (EN60529) -40°C+250°C (standard version) -40°C+250°C (ME version) glass, ETM, inox nickel plated brass	Ø 2.5 M6 X 0.75					
	accessories available		25.2					



	main features			
	main roataroo	dimensions (mm)		
Ø optical fibre core distance (with SSF) distance (with FS1) distance (with FX3) distance (with FX4) fibre length (L) free-cut head shape protection degree temperature range optical fibre materials head materials	1 mm 90 mm 90 mm 600 mm 900 mm 12 m - M4 IP67 (EN60529) -40°C+200°C (standard version) -40°C+250°C (ME version) glass, ETM, inox nickel plated brass	M4 X 0.7		
	distance (with SSF) distance (with FS1) distance (with FX3) distance (with FX4) fibre length (L) free-cut head shape protection degree temperature range optical fibre materials	distance (with SSF) distance (with FS1) distance (with FX3) distance (with FX4) fibre length (L) free-cut head shape protection degree temperature range optical fibre materials head materials po mm 12 m - 12 m FREE-Cut - - - - - - - - - - - - -		



notes			





CV series





features

- Wide range of focusing devices
- Wide range of additional lenses
- IP67 protection degree
- SSF FS1 FX3 FX4 series connectable
- Approvals: CE

web contents



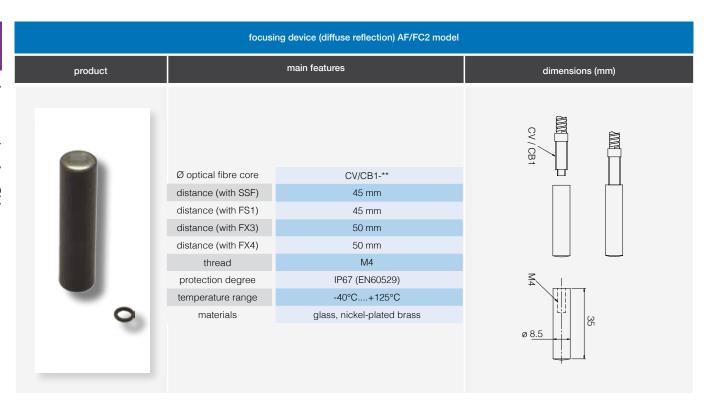
- Application notes
- Photos
- Catalogue / Manuals

CE

ordering system

type	accessory type	SSF (EX.G.=1)	FS1 (EX.G.=1)	FX3 (EX.G.=1)	FX4 (EX.G.=1)	F1	F2	F6	Ø optical fibre core	head shape	fibre model	models
	focalizza-	25 mm	25 mm	30 mm	30 mm		- 70 -				CV/CB1-**	AF/FC1
scanner	tore	45 mm	45 mm	50 mm	50 mm	-			Ø 6.5 mm	CV/CB1-**	AF/FC2	
		1,000 1,000 4,000 mm mm 4,000 4,000		1	Ø 5 mm	CV/RB6-**	AF/ER1					
P/R	lente P/R addizzio- nale	zzio- ale 3,000 3	,000 3,000	8,000 mm	10,000 mm	410	200	800		Ø 8.5 mm	CV/RB6-**	AF/ER2
			mm	14,000 mm	16,000 mm					13 x 13 mm	CV/RB6-**	AF/ER3

collimator lenses AF/FC1 model								
product		main features	dimensions (mm)					
			CV/CB1					
	Ø optical fibre core	CV/CB1-**	<u> </u>					
	distance (with SSF)	25 mm	`					
	distance (with FS1)	25 mm						
	distance (with FX3)	30 mm						
	distance (with FX4)	30 mm						
-	thread	M4						
_	protection degree	IP67 (EN60529)						
	temperature range	-40°C+125°C						
	materials	glass, nickel-plated brass						
			ø 6.5 25					



	additional lens (through-beam) AF/ER1 model								
product		main features	dimensions (mm)						
product	Ø optical fibre core distance (with SSF) distance (with FS1) distance (with FX3) distance (with FX4) thread protection degree temperature range materials	CV/RB6-** 1,000 mm 1,000 mm 4,000 mm 6,000 mm M4 IP67 (EN60529) -40°C+70°C glass, nickel-plated brass	Ø 5						
			<u> </u>						

			<u>, </u>
product	additi	onal lens (through-beam) AF/ER3 model main features	dimensions (mm)
			28
	Ø optical fibre core distance (with SSF)	CV/RB6-** 3,000 mm	
	distance (with FS1) distance (with FX3)	3,000 mm 8,000 mm	
	distance (with FX4)	10,000 mm	D
	thread	M4	
	protection degree	IP67 (EN60529)	
	temperature range	-40°C+70°C	
	materials	glass, nickel-plated brass	ω