

# **Model Number**

# RL28-8-H-400-RT-Z/49/116

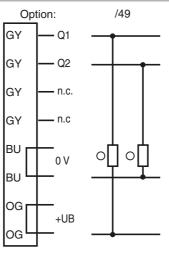
Background suppression sensor with terminal compartment

### **Features**

CE

- Ultra bright LEDs for power on and • switching state
- Good alignability due to red ٠ transmission LED
- Programmable time function GAN, • GAB, IAB and GAN-IAB as double function
- Not sensitive to ambient light, even with switched energy saving lamps
- Waterproof, degree of protection IP67
- Protection class II •

# **Electrical connection**





Pepperl+Fuchs Group www.pepperl-fuchs.com

Refer to "General Notes Relating to Pepperl+Fuchs Product Information" USA: +1 330 486 0001 fa-info@us.pepperl-fuchs.com

Germany: +49 621 776 4411 fa-info@de.pepperl-fuchs.com

Singapore: +65 6779 9091 fa-info@sg.pepperl-fuchs.com PEPPERL+FUCHS 1

### **Technical data**

l echnical data		
General specifications		
Detection range		20 400 mm
Detection range min.		20 150 mm
Detection range max.		20 400 mm
Background suppression		max. + 10 % of the upper limit of the detection range
Light source		LED
Light type		modulated visible red light , 660 nm
Black/White difference (6 %/90 %)	)	< 10 %
Diameter of the light spot		approx. 12 mm at a distance of 400 mm
Angle of divergence		Emitter 1.2°,
0		Receiver 2°
Ambient light limit		50000 Lux
Functional safety related parame	eters	
MTTF <sub>d</sub>		720 a
Mission Time (T <sub>M</sub> )		20 a
Diagnostic Coverage (DC)		0 %
Indicators/operating means		
Operation indicator		LED green
Function indicator		2 LEDs yellow
		ON: object inside the scanning range OFF: object outside the scanning range
Control elements		Sensing range adjuster , Light-on/dark-on changeover switch
Electrical specifications		
Operating voltage	UB	10 30 V DC
Ripple	5	10 %
No-load supply current	I <sub>0</sub>	≤ 40 mA
Output	0	
Switching type		light/dark on, switchable (selectable, light/dark switching is only
		activated if the receiver has 'dark on' selected.)
Signal output		1 NPN, 1 PNP synchronized-switching, short-circuit protected, reverse polarity protected , open collectors
Switching voltage		max. 30 V DC
Switching current		max. 200 mA
Switching frequency	f	250 Hz
Response time		2 ms
Timer function		ON delay (GAN), OFF delay (GAB), one shot (IAB), ON delay- one shot (GAN-IAB), ON delay-OFF delay (GAN-GAB), programmable adjustment interval 0.02 s 1 s
Conformity		,
Product standard		EN 60947-5-2
Ambient conditions		
		-40 60 °C (-40 140 °F)
Ambient temperature Storage temperature		-40 75 °C (-40 167 °F)
		-40 75 0 (-40 107 1)
Mechanical specifications		05.0 mm
Housing width		25.8 mm
Housing height		88 mm
Housing depth		54.3 mm
Degree of protection		IP67
Connection		terminal compartment with 8 spring-loaded terminals for wire cross section 0.5 1.5 $\rm mm^2,$ insulation stripping 7.5 8.5 $\rm mm$ M16 x 1.5 cable gland
Material		
Housing		Plastic ABS
Optical face		plastic
Mass		112 g
Approvals and certificates		
Protection class		II, rated voltage ≤ 250 V AC with pollution degree 1-2 according to IEC 60664-1 Caution! The protection class 2 is only valid when the terminal compartment is closed.
UL approval		E87056 , cULus Listed , class 2 power supply , type rating 1

Accessories

# **OMH-05**

Mounting aid for round steel ø 12 mm or sheet 1.5 mm ... 3 mm

### **OMH-07**

Mounting aid for round steel ø 12 mm or sheet 1.5 mm ... 3 mm

**OMH-21** Mounting bracket

### **OMH-22** Mounting bracket

OMH-MLV11-K dove tail mounting clamp

OMH-RLK29-HW Mounting bracket for rear wall mounting

### OMH-RL28-C Weld slag cover model

Other suitable accessories can be found at www.pepperl-fuchs.com

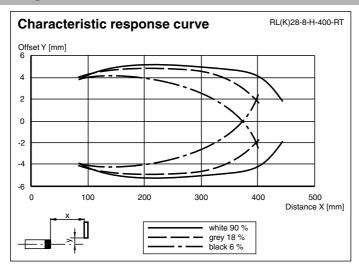
Pepperl+Fuchs Group www.pepperl-fuchs.com

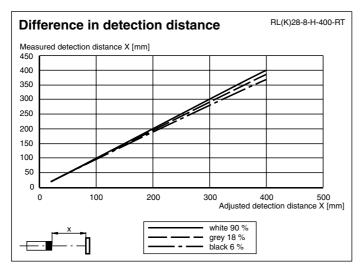
Germany: +49 621 776 4411 fa-info@de.pepperl-fuchs.com



2

# **Curves/Diagrams**





### **Timer functions**

Timer function	Switching type		Receiver expose Receiver dark
ON 0N Without	Light Dark		ON OFF
<u>1234</u>	Light		ON OFF
ON lelay	Dark	ton ton ton	ON OFF
1 2 3 4	Light		ON OFF
ON GFF delay	Dark	toff	ON OFF
	Light	tos tos	ON OFF
ON ON One shot	Dark	tos tos tos	ON OFF

Time  $t_{ON}$ ,  $t_{OFF}$  and  $t_{OS}$  are adjustable from 0.02 to 1 seconds. The Light-/Dark-Switch (Left, outer switch) is shown in the "Dark ON" position.

Туре	Description	Notes
-Z	OFF delay timer	Adjustable time interval
	one shot timer	(0.02 s - 1 s)
	ON delay timer	
	ON delay timer / OFF delay timer	
	ON delay timer / one shot timer	



# **Additional information**

### Intended use:

The transmitter and receiver are located in the same housing for direct detection sensors with background masking. Marking of objects outside the detection range is achieved by arranging the angle between the transmitter and receiver (2 receiver elements).

Objects are detected independently of their surface structures, brightness and colour, as well as the brightness of the background.

### Mounting instructions:

The sensors can be fastened directly with fixing screws or with a support bracket (not included with delivery).

The surface underneath must be flat to prevent the housing from moving when it is tightened into position. We recommend securing the nut and screw in place with spring washers to prevent the sensor from going out of adjustment.

#### Adjustment:

After the operating voltage is applied, the LED is lit green.

Align the sensor to the background. If the yellow LED is lit, the detection range should be reduced with the detection range adjuster until the yellow LED goes out.

#### **Object direction:**

Place the object to be detected at the desired maximum detection range and align the light spot to it. If the object is detected, the yellow LED lights up.

If it does not light up, the detection range must be adjusted on the potentiometer until it lights up when an object is detected.

#### **Cleaning:**

We recommend cleaning the optical surface and checking the screwed connection and other connections at regular intervals.

