



(€





# **Model Number**

# RLK29-55/25/116-Set

Retroreflective sensor with terminal compartment

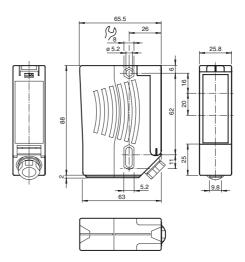
# **Features**

- Robust, compact photoelectric sensor for single-beam gate protection
- Not sensitive to ambient light, even with energy saving lamps
- Tamper-proof, no operating controls
- Version for universal voltages
- Relay output
- Version with accessories in scope of delivery

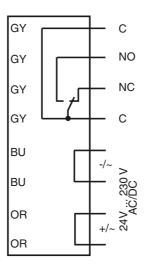
# **Product information**

Series 29 is a range of low-cost and, most importantly, reliable photoelectric sensors for monitoring industrial doors, elevators, and automatic gates. Their high degree of protection makes them the ideal solution for tasks outdoors and at thresholds, and in harsh environments. These "universal-voltage sensors" can be operated with any supply voltage from 24 V to 240 V, and with direct current or alternating current.

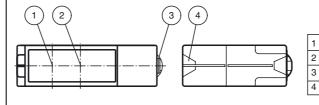
# **Dimensions**



# **Electrical connection**



# Indicators/operating means



Emitter

Receiver

Dovetail mount Functional display

yellow

#### **Technical data** General specifications Effective detection range 0 ... 12 m 0.04 ... 12 m Reflector distance Threshold detection range 14 m H85-2 reflector Reference target Light source LFD Light type modulated visible red light, 640 nm Diameter of the light spot approx. 35 mm at a distance of 12 m Angle of divergence ± 1 Ambient light limit 90000 Lux Accessories provided reflector C110-2, Mounting bracket with mounting materials Functional safety related parameters $MTTF_d$ 1460 a Mission Time (T<sub>M</sub>) 20 a Diagnostic Coverage (DC) 0 % Indicators/operating means LED red Function indicator illuminates: when beam is free flashes: when level falls below function reserve off: when beam is interrupted **Electrical specifications** 24 ... 230 V AC/DC Operating voltage $U_B$ Ripple 10 % No-load supply current ≤ 8.5 mA $I_0$ 0.2 W at 24 V DC, 1.8 W at 230 V AC 3 VA Power consumption $P_0$ Output Switching type liaht on Relay, 1 alternator Signal output Switching voltage 230 V AC Switching current max. 2 A Switching frequency 7 Hz Response time 50 ms **Ambient conditions** Ambient temperature -20 ... 60 °C (-4 ... 140 °F) Storage temperature -30 ... 70 °C (-22 ... 158 °F) **Mechanical specifications** IP67 Degree of protection Connection terminal compartment Material Housing Plastic ABS, flame resistant Optical face Plastic pane Mass approx. 200 g Safety fuse $\leq$ 2 A (slow-blow) according to IEC 60127-2 Sheet 1 Note Recommendation: after a short circuit, check that the device is functioning correctly. Compliance with standards and directives Low Voltage Directive 2006/95/EC EMC Directive 2004/108/EC Directive conformity

Standard conformity

CCC approval

Product standard EN 60947-5-2:2007

IEC 60947-5-2:2007

Approvals and certificates

CE conformity

TR CU 020/2011 EAC conformity TR CU 004/2011

**UL** approval cULus Listed

Caution: This equipment is considered as open-type equipment. It must be mounted within an enclosure, that is suitably designed for protection against internal fire and personal injury

resulting from accessibility to live parts according UL 508.

Certified by China Compulsory Certification (CCC)

# Typical applications

- Monitoring closing edges of automatic industrial doors and elevators
- Monitoring the swing range of automatic
- Detecting and tracking objects in material handling

#### **Detection area**



# **Accessories**

# OMH-RLK29

Mounting bracket

#### OMH-RLK29-HW

Mounting bracket for rear wall mounting

# OMH-RLK29-HW-120

Mounting bracket for rear wall mounting

# **OMH-21**

Mounting bracket

Other suitable accessories can be found at www.pepperl-fuchs.com



PEPPERL+FUCHS

# **Curves/Diagrams**

