

Dimensions



Model Number

GLV18-55/59/102/115

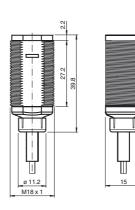
Retroreflective sensor with 2 m fixed cable

Features

- Efficient Line in a short M18 plastic housing for standard applications
- Very high detection range
- 4 LEDs indicator for 360° visibility
- Optimized potentiometer design for a clear control button layout in the application
- Version with front optical face
- DC voltage version

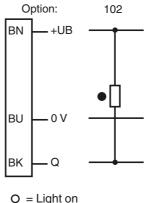
Product information

The GLV/GLK18 series sensors help improve the efficiency of machines and systems. The design of the M18 plastic housing, the connection technology, and sensor properties are highly standardized. Concentrating on the key sensor requirements has produced a robust and reliable product series for DC and AC/DC voltage systems without any overengineering. The mounting set included in the scope of delivery and the optimized potentiometer design ensure fast assembly and easy configuration.

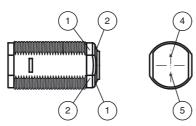




Electrical connection



Indicators/operating means



1	Operating display	green
2	Signal display	yellow
4	Emitter	
5	Receiver	

Subject to modifications without notice Pepperl+Fuchs Group US www.pepperl-fuchs.com fa-info

USA: +1 330 486 0001 fa-info@us.pepperl-fuchs.com Germany: +49 621 776-4411 fa-info@pepperl-fuchs.com Copyright Pepperl+Fuchs Singapore: +65 6779 9091 fa-info@sg.pepperl-fuchs.com



Accessories CPZ18B03

BF 18

BF 18-F

BF 5-30

Mounting Bracket with swivel nut

Mounting flange with dead stop, 18 mm

Universal mounting bracket for cylindrical sensors with a diameter of 5 ... 30 mm Other suitable accessories can be found at

Mounting flange, 18 mm

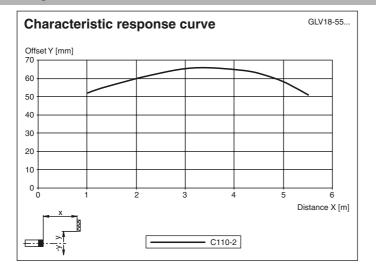
www.pepperl-fuchs.com

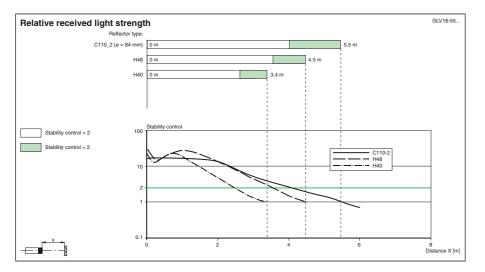
Technical data			
General specifications			
Effective detection range		0 4 m	
Reflector distance		0.05 4 m	
Threshold detection range		5.5 m	
Reference target		reflector C110-2	
Light source		LED	
Light type		modulated visible red light, 640 nm	
Diameter of the light spot		approx. 200 mm at 5.5 m	
Angle of divergence		approx. 2 °	
Optical face		frontal	
Ambient light limit		30000 Lux	
Functional safety related param	neters		
MTTF _d		920 a	
Mission Time (T _M)		20 a	
Diagnostic Coverage (DC)		0 %	
Indicators/operating means			
Operating display		LED green, statically lit Power on	
Function display		LED yellow: lights up when receiving the light beam ; flashes when falling short of the stability control; OFF when light beam is interrupted	
Electrical specifications			
Operating voltage	UB	10 30 V DC	
No-load supply current	I ₀	< 20 mA	
Output			
Switching type		dark on	
Signal output		1 NPN, short-circuit protected open collector	
Switching voltage		max. 30 V DC	
Switching current		max. 100 mA	
Voltage drop	U _d	≤ 1.5 V DC	
Switching frequency f		500 Hz	
Response time		≤ 1 ms	
Ambient conditions			
Ambient temperature		-25 60 °C (-13 140 °F)	
Storage temperature		-40 70 °C (-40 158 °F)	
Mechanical specifications			
Protection degree		IP67	
Connection		2 m fixed cable	
Material			
Housing		PC	
Optical face		РММА	
Cable		PVC	
Mass		approx. 75 g	
Compliance with standards and ves	directi-		
Standard conformity		EN 60947-5-2:2007	
Product standard		EN 60947-5-2:2007 IEC 60947-5-2:2007	
Approvals and certificates			
Protection class		II, rated insulation voltage ≤ 250 V AC with pollution degree 1-2 according to IEC 60664-1	
UL approval		cULus Listed, Class 2 Power Source	
CCC approval		Products with a maximum operating voltage of ≤36 V do not bear a CCC marking because they do not require approval.	

Copyright Pepperl+Fuchs Singapore: +65 6779 9091 fa-info@sg.pepperl-fuchs.com



Curves/Diagrams





Release date: 2012-12-17 08:02 Date of issue: 2013-01-09 188560_eng.xml

Subject to modifications without notice

Pepperl+Fuchs Group USA www.pepperl-fuchs.com fa-info@

