



( (

# **Model Number**

## RAL50-IR/32/98

Slot grid sensor with 3-pin, M8 x 1 connector

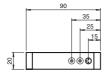
# **Features**

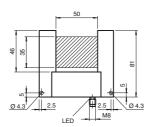
- · Compact slot grid sensor
- Open frame with wide detection area
- Optimized for detection of small parts up to 0.5 mm
- Option to suppress stationary objects
- Detection of very small guided and non-guided parts in free fall

# **Product information**

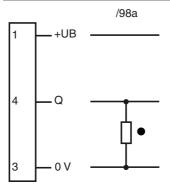
Slot grid sensors are ideal for filling and counting objects in feed devices. In contrast to standard photoelectric slot sensors, the slot grid sensors have an entire field for object detection with a maximum response time of  $100\,\mu s$  and a minimum object size of 1 mm. When using dynamic mode, only moving objects are detected.

# **Dimensions**





# **Electrical connection**

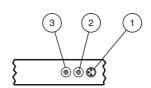


- O = Light on
- = Dark on

## **Pinout**



# Indicators/operating means



1	Functional display	yellow
2	Time/statio	

3 Sensitivity adjuster

# Technical data General specifications Light source Light type Marking Fork width Ambient light limit

Resolution

active zone

IRED

modulated infrared light

CE 50 mm 10000 Lux 0.5 mm < 10 %

Indicators/operating means

Temperature influence

Function display LED, yellow
Controls sensitivity adjustment

Controls Time adjuster for Pulse stretching and Dynamic/static operation

35 mm x 50 mm

**Electrical specifications** 

Operating voltage  $U_B$  24 V DC ± 20 % No-load supply current  $I_0$  < 70 mA

Output

Switching type dark on Signal output 1 PNP of

Signal output

1 PNP output, short-circuit protected, reverse polarity protected, open collector

Switching voltage max. 30 V DC

Switching current 200 mA

Voltage drop U<sub>d</sub> < 2.5 V

Switching frequency f 5000 Hz

0.1 mm

0.1 ... 150 ms

Repeat accuracy
Pulse extension
Standard conformity

Standards EN 60947-5-2

Ambient conditions

Ambient temperature -10 ... 60 °C (14 ... 140 °F)

Mechanical specifications

Protection degree IP67

Connection M8 connector, 3-pin

Material

Housing black anodized aluminum Optical face glass

Mass 200 g

## Resolution

Potentiometer setting	RAL-50	RAL-70	RAL-100	RAL-150
Minimal	0.5 mm	0.8 mm	1.0 mm	1.2 mm
Center	4.0 mm	8.0 mm	10.0 mm	15.0 mm
Maximum	8.0 mm	15.0 mm	25.0 mm	50.0 mm

The information on the maximum resolution (smallest detectable object) relates to the center of the slot grid sensor.

### **Configuration information**

The device is set to large parts by turning the sensitivity adjustment potentiometer clockwise and to small parts by turning the sensitivity adjustment potentiometer counterclockwise.

The "time/static" potentiometer can be used both to select pulse extension in dynamic operation and to select static/dynamic operation. Static operation is selected by turning the potentiometer counterclockwise as far as it will go. Pulse extension is set to 1 ms. Pulse extension can be adjusted between 150 ms and 0 ms by turning the potentiometer clockwise.

In static operation, the output remains set while the object is within the frame. The switching threshold is not automatically tracked in this operating mode. Temperature fluctuations and dirt may trigger a switching operation.

In dynamic operation, the output is set only to the specified pulse extension. Objects that extend into the frame are hidden.

If the device becomes dirty in dynamic operation, the output is set statically at 50% reception signal.

#### **Accessories**

#### V3-GM-2M-PUR

Cable socket, M8, 3-pin, PUR cable

#### V3-WM-2M-PUR

Cable socket, M8, 3-pin, PUR cable

Other suitable accessories can be found at www.pepperl-fuchs.com

