



((

Model Number

RAL100-IR/32/98

Slot grid sensor with 3-pin, M8 x 1 connector

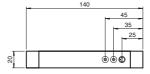
Features

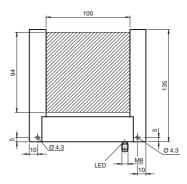
- · Compact slot grid sensor
- Open frame with wide detection area
- Optimized for the detection of small
- Option to suppress stationary objects
- Detection of very small guided and non-guided parts in free fall

Product information

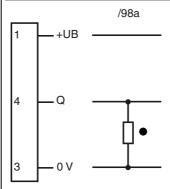
Slot grid sensors are ideal for filling and counting objects in feed devices. In contrast to standard photoelectric slot sensors, the slot grid sensors have an entire field for object detection with a maximum response time of $100\,\mu s$ and a minimum object size of 1 mm. When using dynamic mode, only moving objects are detected.

Dimensions





Electrical connection

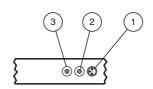


- O = Light on
- = Dark on

Pinout



Indicators/operating means



1	Functional display	yellow

² Time/static

G Function display Controls Controls Output Switching voltage

Technical data

Seneral specifications						
Light source	IRED					
Light type	modulated infrared light					
Marking	CE					
Fork width	100 mm					
Ambient light limit	10000 Lux					
Resolution	2 mm					
Temperature influence	< 10 %					
active zone	100 mm x 94 mm					
ndicators/operating means						

LED, yellow sensitivity adjustment

Time adjuster for Pulse stretching and Dynamic/static operation

Electrical specifications

24 V DC ± 20 % Operating voltage U_B No-load supply current < 70 mA In

dark on Switching type

Signal output 1 PNP output, short-circuit protected, reverse polarity protected,

open collector max, 30 V DC

0.1 ... 150 ms

Switching current 200 mA Voltage drop < 2.5 VSwitching frequency 5000 Hz f Repeat accuracy 0.1 mm

Pulse extension Standard conformity

Standards EN 60947-5-2

Ambient conditions

-10 ... 60 °C (14 ... 140 °F) Ambient temperature

Mechanical specifications

Protection degree

Connection M8 connector, 3-pin

Material

black anodized aluminum Housing

Optical face 400 g Mass

Resolution

Potentiometer setting	RAL-50	RAL-70	RAL-100	RAL-150
Minimal	0.5 mm	0.8 mm	1.0 mm	1.2 mm
Center	4.0 mm	8.0 mm	10.0 mm	15.0 mm
Maximum	8.0 mm	15.0 mm	25.0 mm	50.0 mm

The information on the maximum resolution (smallest detectable object) relates to the center of the slot grid sensor.

Configuration information

The device is set to large parts by turning the sensitivity adjustment potentiometer clockwise and to small parts by turning the sensitivity adjustment potentiometer counterclockwise.

The "time/static" potentiometer can be used both to select pulse extension in dynamic operation and to select static/dynamic operation. Static operation is selected by turning the potentiometer counterclockwise as far as it will go. Pulse extension is set to 1 ms. Pulse extension can be adjusted between 150 ms and 0 ms by turning the potentiometer clockwise.

In static operation, the output remains set while the object is within the frame. The switching threshold is not automatically tracked in this operating mode. Temperature fluctuations and dirt may trigger a switching operation.

In dynamic operation, the output is set only to the specified pulse extension. Objects that extend into the frame are hidden.

If the device becomes dirty in dynamic operation, the output is set statically at 50% reception

Accessories

V3-GM-2M-PUR

Cable socket, M8, 3-pin, PUR cable

V3-WM-2M-PUR

Cable socket, M8, 3-pin, PUR cable

Other suitable accessories can be found at www.pepperl-fuchs.com

