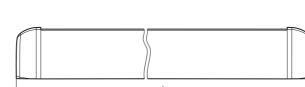
Dimensions

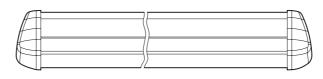












Model Number

TopScan-S-M/L900

Active infrared scanner Profile length 900 mm

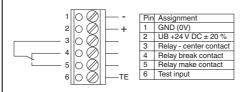
Features

- Moving presence sensor for swing doors
- Configurable for a wide range of door ٠ leaf widths
- Category 2, tested and certified to • DIN 18650/EN 16005
- Modular construction with master/slave modules
- Safe function even on difficult floors
- Each beam can be adjusted individu-٠ ally
- Easy adjustment of transmitter for hinge side/ opposite hinge side
- Single-beam version

Product information

The TopScan-S is a presence sensor for automatic revolving doors that operates according to the active infrared principle in background evaluation, and can be installed for mobile use in addition to static use. The modular structure consisting of master and slave modules means that the systems can be configured for different door panel widths up to 1400 mm. Up to 7 individually adjustable beams can be used in one device. This ensures test object detection across the entire door width. The sensors are certified according to the current DIN 18650/ EN 16005 standard and, in conjunction with an appropriate, safe controller, fulfill all requirements for testable active opto-electronic protective devices (AOPDs) in Category 2.

Electrical connection



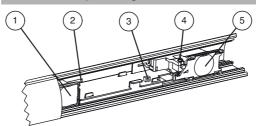
Explanation Relay: Relay is inactive during detection Relay is active in free detection field

Test input:

Test input is inactive at: Test input is active at:

U_low = -3 V ... +5 V DC U_high = +11 V ... +30 V DC

Indicators/operating means



_	
1	Emitter
2	Changeover switch adjuster, left/right
3	Function display
4	Detection range adjuster
5	Receiver

Pepperl+Fuchs Group

Refer to "General Notes Relating to Pepperl+Fuchs Product Information" USA: +1 330 486 0001

www.pepperl-fuchs.com fa-info@us.pepperl-fuchs.com

Germany: +49 621 776 4411 fa-info@de.pepperl-fuchs.com

Singapore: +65 6779 9091 fa-info@sg.pepperl-fuchs.com



E

Technical data

General specifications Detection range min. Detection range max. Reference target Light source Light type Black/White difference (6 %/90 %) Number of beams Operating mode Diameter of the light spot Resolution

Functional safety related parameters

Safety Integrity Level (SIL) Performance level (PL) Category $\mathsf{MTTF}_{\mathsf{d}}$ Mission Time (T_M) Diagnostic Coverage (DC) Indicators/operating means Function indicator Control elements

Electrical specifications

Operating voltage No-load supply current Input

Test input

Output

Switching type Signal output Switching voltage Switching current Response time

Conformity

Functional safety Product standard

Ambient conditions

Ambient temperature Relative humidity

Mechanical specifications

Housing length L Mounting height Degree of protection Connection

Material Housing

Optical face Note

Approvals and certificates

CCC approva TÜV approval CCC approval / marking not required for products rated ≤36 V **TÜV NORD**

Operating principle

www.pepperl-fuchs.com

The TopScan-S is an active infrared triangulation sensor.

The device operates according to the active infrared principle in background evaluation mode, and is designed for installation on door panels for mobile use, in addition to static use. This makes the TopScan-S ideal for protection of closing edges on automatic revolving door panels. A sensor mounted directly on the door panel of a revolving door provides the best protection possible, as it always monitors the immediate vicinity in front of the current door panel position.

Construction

The TopScan-S consists of an aluminum profile with front panel, and can be adapted to different door widths up to 1400 mm as required. The profile is equipped with sensor modules and constructed according to the master/slave principle. A 900 mm door would require a master and three slaves for example, while a 7-beam system with master and six slaves represents the maximum version for a 1400 mm door.

Within the housing, there are multiple sensors that must be positioned according to specific application requirements.

0 1500 mm
0 2500 mm
Minimum degree of reflection of the floor: 6 % Minimum degree of reflection to objects being detected: 0 %
RED
modulated infrared light 875 nm
< 2 % at 2000 mm sensor range
1 (number of built-in sensor modules AIR)
Background evaluation
1.1 cm x 8.3 cm at 2000 mm sensor range
Reference object CA DIN 186850-1/EN 16005 in all applicable ocations

SIL 1 PL c Cat. 2 880 a per module 20 a 90 %

LED red/areen

Sensing range adjuster ; Adjuster for edge monitoring left/right

24 V DC +/- 20 % 75 mA

UB

I0

active at U = 11 V DC at 30 V DC inactive at U = -3 V DC at 5 V

Relay de-energized at object inside the scanning range Relay, 1 alternator 5 V ... 30 V AC/DC max. 300 mA ≤ 70 ms

ISO 13849-1 EN 12978 ; EN 16005 ; DIN 18650

-10 ... 50 °C (14 ... 122 °F) Humidity at 20 °C: < 90 % Humidity at 60 °C: < 50 %

900 mm max. 2500 mm IP52, IP54 Optional (with special seal) screw terminals ; Cable cross-section 0.3 mm² ... 1.3 mm² (AWG26-16), single-stranded/multistranded CU


aluminum / ABS **PMMA** Safety fuse ≤ 1 A (slow-blow) according to IEC 60127-2 Sheet 1 Recommendation: after a short circuit, check that the device is functioning correctly.

Protection mechanism for closing edges on automatic doors

Typical applications

Anti-collision protection for people/objects in the vicinity of revolving or carousel doors.

Detection area



Accessories

DoorScan Weather Cap L1200 All-weather hood for DoorScan® and TopScan series sensing strips

AIR17-S Master Replacement/extension sensor module

AIR17-S Slave Replacement/extension sensor module

TopScan-S Profile L1400 Housing profile TopScan-S

TopScan-S Cover L1400 Housing cover TopScan-S

TopScan-S Cap Set End cover for TopScan-S aluminum profile section

TopScan-S Gasket IP54 Housing seal TopScan-S

AIR 16 S Einclipsbar Set

Bearing block for AIR17-S sensor module for installation in TopScan-S profile section

TopScan-S Cable Loop Basic Metal cable protector

TopScan-S Test Kit Adjustment accessories TopScan-S

TopScan-S Cable 240 mm

Ribbon cable for connecting sensor modules

Other suitable accessories can be found at 9500 www.pepperl-fuchs.com

205888_eng.xml

Refer to "General Notes Relati	ng to Pepperl+Fuchs Product Inform	nation".
Pepperl+Fuchs Group	USA: +1 330 486 0001	Ge

Germany: +49 621 776 4411 fa-info@us.pepperl-fuchs.com fa-info@de.pepperl-fuchs.com

Singapore: +65 6779 9091 fa-info@sg.pepperl-fuchs.com



2



The TopScan-S is intended for providing protection for automatic revolving doors according to DIN 18650 / EN 16005. When used as intended, the sensor should only be able to influence the movement of the door via the door controller rather than directly, as the combination of a safe door controller and a sensor is a prerequisite for the system to be considered a protective device according to EN ISO 13849-1, Performance Level "c" Category 2.



Modification of the construction/arrangement of the equipment without consulting the manufacturer could lead to hazardous situations.

Objects that enter the sensor's protection area are detected by infrared beams and cause the relay contact output to become disabled.

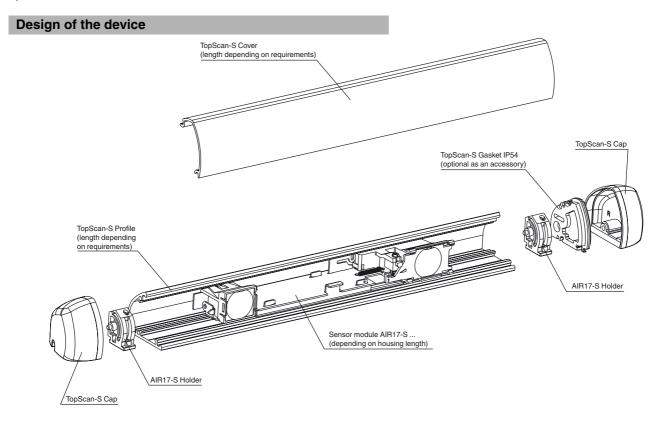
The light spot created on the floor by the infrared beam is approx. 1,1 cm x 8,3 cm large (at approx. 2 m installation height).

The angle of the two lens systems can be changed by means of adjustment. This allows a detection range (detection height of objects) of up to 2.50 m max. to be set. The device is equipped with test objects for setting the detection range.

The sensor reacts to objects in the detection range, largely irrespective of surface color and structure. Even reflective and extremely dark objects are detected.

Multiple sensors can be operated in a master/slave combination, in order to adapt the protection field to existing requirements.

A 6-pin screw terminal is used to connect the master module with the door controller. The slave modules are connected to the master module by means of ribbon cable, and are also powered via the master module. The master module and slave module are located in the same aluminum profile.



Additional information

If you use the TopScan-S as a protective device, the device must be tested at regular intervals by the door controller. Only perform the test if no object is detected. We recommend performing the test before each movement of the door.

Connect the door controller test signal to the master module via the 6-pin screw terminal (Pin6).

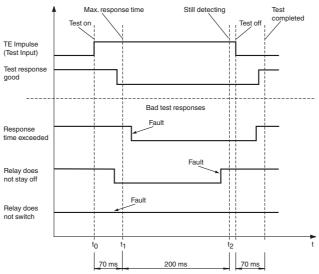
Test sequence:

- Time to: The door controller activates the test request.
- Time t₁: Following a switch-on delay of 70 ms max., the sensor must switch to detection mode.
- Time t2: After 200 ms, the sensor must still be in detection mode.

After this point, the test request from the door controller can be canceled.

This action ends the test and the sensor is available again after about 70 ms.

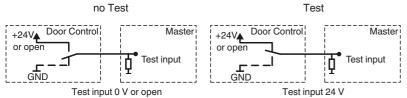




The door controller must query the sensor at times t₁ and t₂.

The interior and exterior sides of the door must be switched on and off alternately (muting) -> and/or removed from the evaluation by the door controller.

Example:



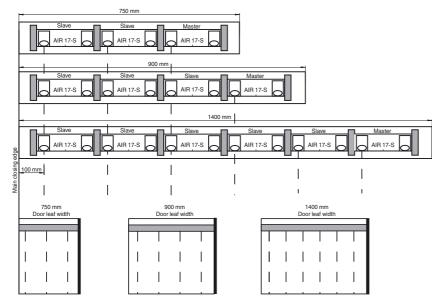
If the device is not used as a safety sensor in accordance with DIN 18650, there is no need to connect the test input.

Detection area

Depending on requirements and the door width, a master module can be extended with up to seven slave modules.

We recommend that the straight transmitter/receiver beam of the relevant sensor module be mounted no further than 10 cm from the closing edge.

Mounting notes regarding different door widths can be found in the following illustration.



The wider the door, the more slave modules required.

www.pepperl-fuchs.com

