Radar sensor



EAL CE

Model Number

RaDec-D

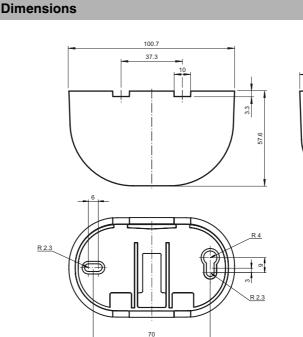
Radar sensor

Features

- · Microwave motion sensor with intelligent functions
- Reliable detection of people and vehicles
- Simplest adjustement of the sensing range
- Wall and ceiling mountable ٠
- Version with direction detection and cross-traffic suppression

Product information

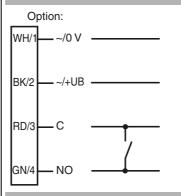
The RaDec series consists of affordable radar motion sensors that not only combine all the key requirements of door manufacturers in a compact, stylish device, but are also user friendly and easy to install. An integrated microprocessor with 24 GHz microwave technology ensures a high level of reliability, even in difficult conditions. What's more, the sensor offers two adjustable detection areas, different operating modes, and an installation height of up to 4 m, and operates in a temperature range of -20 °C ... +60 °C. The -D version features rotation direction monitoring; a cross-traffic suppression system can also be connected to this version.



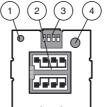


60.7

Electrical connection



Indicators/operating means





	1	LED red		
	2	Antenna		
	3	3 DIP switch		
4 Poten		Potentiometer		
	5	Connector		

Pepperl+Fuchs Group

www.pepperl-fuchs.com

Refer to "General Notes Relating to Pepperl+Fuchs Product Information" USA: +1 330 486 0001

fa-info@us.pepperl-fuchs.com

Germany: +49 621 776 4411 fa-info@de.pepperl-fuchs.com

Singapore: +65 6779 9091 fa-info@sg.pepperl-fuchs.com



Technical data

General specifications					
Sensing range		broad: 2000x 4500 mm (DxW) at 2200 mm mounting height and 30° tilt angle narrow: 4500x 2000 mm (DxW) at 2200 mm mounting height and 30° tilt angle			
Function principle		Microwave module			
Detection speed		min. 0.1 m/s			
Setting angle		0 90 ° in 5 ° increments			
Operating frequency		24.15 24.25 GHz K-Band			
Operating mode		Radar motion sensor			
Transmitter radiated power (EIRP)		< 20 dBm			
Functional safety related parameters					
MTTF _d		300 a			
Mission Time (T _M)		20 a			
Diagnostic Coverage (DC)		0 %			
Indicators/operating means					
Function indicator		LED red			
Control elements		potentiometer, DIP-switch for selection of operating modes			
Control elements		sensitivity adjustment			
Electrical specifications					
Operating voltage	UB	12 36 V DC , 12 28 V AC			
No-load supply current	I ₀	\leq 50 mA at 24 V DC			
Power consumption	Po	≤1.7 W			
Output	• 0				
Switching type		NO/NC			
Signal output		relay			
Switching voltage		max. 48 V AC / 48 V DC			
Switching current		max. 0.5 A AC / 1 A DC			
Switching power		max. 24 W / 60 VA			
De-energized delay	t _{off}	1s			
	^c off	10			
Directive conformity Radio and telecommunication terminal equipment					
Directive 2014/53/EU		yes This device can be used in all countries within the European Union. Use in North America is not permitted. In other coun- tries, all applicable national regulations must be observed.			
Ambient conditions					
Operating temperature		-20 60 °C (-4 140 °F)			
Storage temperature		-30 70 °C (-22 158 °F)			
Relative humidity		max. 90 % non-condensing			
Mechanical specifications					
Mounting height		max. 4000 mm			
Degree of protection		IP54			
Connection		Connecting cable 2.5 m included with delivery			
Material					
Housing		black polycarbonate (PC)			
Mass		130 g			
Dimensions		101 mm x 60 mm x 59 mm			
Suitable series					
Series		RaDec			
Approvals and certificates					

Approvals and certificates EAC conformity

Functional principle

Radar sensors are microwave sensors that adopt the principle of Doppler radar. The most important requirement for microwave detection is that the object to be detected is moving. Applications include controlling automatic doors and gates.

TR CU 020/2011


The sensor emits microwaves of a defined frequency in order to detect people and large objects moving at speeds between 100 mm/sec. and 5 m/sec. Stationary people or objects are not detected. Based on the latest 24 GHz technology with integrated microprocessor control, these sensors provide a high level of reliability, even in difficult operating conditions. The 24 GHz frequency, known as the 'K-band,' is reserved by CETECOM for this application area worldwide.

The direction detection function makes it possible to distinguish whether persons are moving towards the door or away from it. It is necessary to trigger the opening impulse if people are approaching the door. The sensor ignores objects that are moving away. Cross-traffic suppression serves a similar purpose. Automatic doors are often opened when a pedestrian walks too close to a shop window or a building facade. The cross-traffic suppression function can avoid this, because microwave technology combined with the microprocessor evaluation unit accurately detects these directions of motion. Both functions noticeably quiet the door area, increase the lifetime of the door mechanism, and in doing so help save energy.

Typical applications

- Opening impulse sensors for automatic ٠ doors and industrial doors
- Monitoring approach areas to elevators •
- Motion sensors for people and objects •
- Impulse sensors for escalators •

Detection area



Accessories

RaDec Weather Cap

Weather hood for radar sensors series RaDec

RMS/RaDec Ceiling Kit wh

Ceiling mount kit for radar sensors in the **RMS and RaDec Series**

Other suitable accessories can be found at www.pepperl-fuchs.com

Germany: +49 621 776 4411 fa-info@de.pepperl-fuchs.com



2

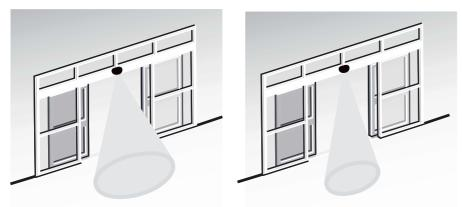
Function

Detection area

A wide or narrow detection area can be set by turning the PCB.

Detection area wide (Standard)

Detection area narrow



The size of the detection area can be changed using the potentiometer.

With the standard locking discs (already fitted in supplied device) you can set the position of the inclination angle in 10° or 5° increments from 0° to 90°.

By using the supplied locking discs for an inclined detection area(e. g. in revolving doors) the detection field can be rotated 15° left or right.



Detection capabilities

Direction detection

With direction detection, it can be set whether the sensor should be triggered by forward movements only or by forward and backward movements.

Cross-traffic suppression

Cross traffic suppression allows for passers-by to be partially suppressed.

Immunity

Immunity allows various external interferences, e.g. rain, vibrations and reflections to be minimized.

Relay contact switching mode

Relay contact when detection is active (NO)

Relay contact when detection is passive (NC)

The setting of the detection capabilities takes place with the DIP switch. The settings are checked by walking in the sensing area.

Germany: +49 621 776 4411 fa-info@de.pepperl-fuchs.com

Singapore: +65 6779 9091 fa-info@sg.pepperl-fuchs.com

