











Model Number

LS682-DA-EN/F2

Optical data coupler

Features

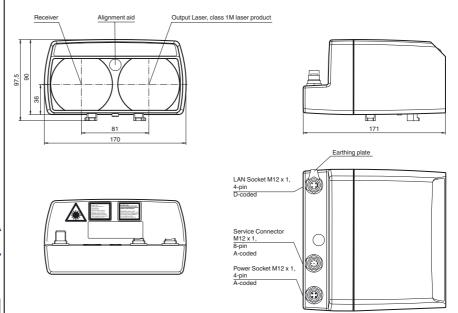
- Fast Ethernet; Powerlink; EtherCAT; Profinet
- Independent of Ethernet protocol
- Plug connection for fast mounting
- No parameterization
- · Line indicator for signal strength

Product information

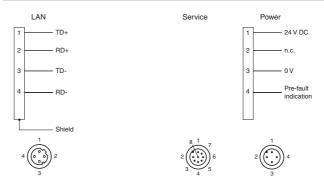
The optical data coupler serves as a connection of Ethernet modules to remote modules. These can move along an axis toward each other. The devices are optimized for conditions in high bay warehouses bays.

The physical transfer takes place protocolfree with 100 MBit/s full duplex. The data rate remains constant irrespective of distance. Telegrams are not saved, which enables immediate transfer.

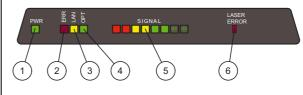
Dimensions



Electrical connection



Indicators/operating means



1	Operating indicator	green
2	Failure	red
3	LAN link	yellow
4	Opto link	green
5	Signal quality	
6	Error Laser	red

Technical data General specifications Effective detection range 0 ... 150 m Threshold detection range 180 m laser diode Light source modulated visible red light Light type Laser nominal ratings Note VISIBLE LASER RADIATION, DO NOT VIEW DIRECTLY WITH OPTICAL INSTRUMENTS Laser class 1M Wave length 660 nm Beam divergence 15 mrad Pulse length 8 ns Repetition rate 62.5 MHz Maximum optical power output 60 mW Diameter of the light spot 1.5 m at a distance of 100 m Angle of divergence Ambient light limit > 10000 Lux Functional safety related parameters 58 6 a MTTF_d Mission Time (T_M) 10 a Diagnostic Coverage (DC) 0 % Indicators/operating means Data flow indicator LED green: OPTO-Link LED yellow: LAN-Link LED red: ERROR Function indicator Signal strength (8 LED: Red, yellow, green) **Electrical specifications** Operating voltage UB 18 ... 30 V DC No-load supply current 200 mA Data rate 100 MBit/s (Fast Ethernet) Interface Interface type 100 BASE-TX Output Pre-fault indication output 1 PNP, inactive when falling short of the stability control, shortcircuit protected, max. 200 mA **Ambient conditions** -10 ... 50 °C (14 ... 122 °F) Ambient temperature -20 ... 70 °C (-4 ... 158 °F) Storage temperature **Mechanical specifications** Degree of protection IP65 Connection 4-pin, M12x1 connector, standard (supply), 8-pin, M12x1 connector, service 4-pin, M12x1 socket, D-coded (LAN) Material Housing ABS / PC Optical face plastic Mass 700 g Compliance with standards and directives Directive conformity EMC Directive 2004/108/EC EN 61000-6-2:2005; EN 60947-5-2:2007 Standard conformity Laser class IEC 60825-1:2007 EN 60825-1:2007 Approvals and certificates UL approva cULus Listed

Laserlabel

ASER LIGHT DO NOT VIEW DIRECTLY WITH OPTICAL INSTRUMENTS LASER 1M LASER PRODUCT IEC 60825-1: 2007 CERTIFIED COMPLIES WITH 21 CFR 1040.10
AND 1040.11 EXCEPT FOR DEVIATIONS PURSUANT TO LASER NOTICE NO. 50. DATED JUNE 24, 2007

LUMIÈRE LASER NE PAS REGARDER DIRECTEMENT AVEC DES INSTRUMENTS OPTIQUES PRODUIT LASER CLASSE 1M CERTIFIÉ CEI 60825-1 : 2007. CONFORME AUX NORMES 21 CFR 1040-10 ET 1040-11 À L'EXCEPTION DES ÉCARTS CONFORMÉMENT À LA NOTICE DU LASER N° 50. DATÉE DU 24 JUIN 2007.

Accessories

OMH-LS610-01

Mounting bracket for optical data coupler

OMH-LS610-02

Direct mounting set consisting of 4 x M4 threaded inserts

OMH-LS610-03

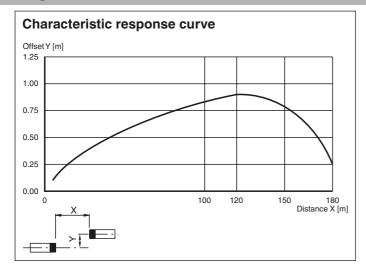
Mounting bracket with deviation mirror for optical data coupler

OMH-LS610-05

Mounting bracket for optical data coupler and distance measurement devices

Other suitable accessories can be found at www.pepperl-fuchs.com

Curves/Diagrams



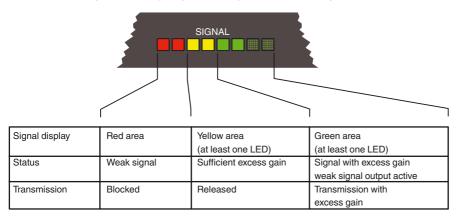
Function

The LS682-DA-EN is a device for serial data transfer in Ethernet systems. One F1 and one F2 device is needed for each data transfer link.

Data is transferred in both directions simultaneously by means of modulated light.

Function Displays/Excess Gain

A red alignment LED, which can be seen from a long way off, is located on the front of the device to serve as an alignment aid. As soon as a receiver detects the emitted light of the device opposite it, the flashing frequency of the alignment aid decreases. If the light goes out, this indicates that the devices are aligned with sufficient excess gain. For fine adjustment, the optical data coupler features a bar graph display (signal display) for optimum alignment.



Mounting

The device is mounted using appropriate accessories, e.g., OMH-LS610-01 for wall mounting.

The x-y adjuster is delivered preassembled. It is fixed in the required beam direction (±90° rotation possible) on the mounting bracket.

Laser notice laser class 1M

- The irradiation can lead to irritation especially in a dark environment. Do not point at people!
- Caution: visible and invisible laser radiation, do not observe laser light with optical instruments such as magnifying glasses, microscopes, telescopes or binoculars!
- Maintenance and repairs should only be carried out by authorized service personnel!
- Attach the device so that the warning is clearly visible and readable.
- Caution: use of controls or adjustments or performance of procedures other than those specified herein may result in hazardous radiaton
 exposure.