





CE

Model Number

OBT15-R2-E2-0,2M-V3

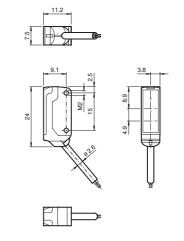
Triangulation sensor (BGS) with fixed cable and 3-pin, M8 connector

Features

- Ultra-small housing design ٠
- 45° cable outlet for maximum mounting freedom under extremely tight space constraints
- Improvement in machine availability • with abrasion-resistant, antistatic glass front
- Extremely small light spot for very ٠ high switching point accuracy
- Highly visible light spot, even on dark materials
- Precision object detection, almost ir-٠ respective of the color

Product information

The nano sensor has been developed for a broad range of applications. It offers excellent durability and is exceptionally easy to install. The housing is compact and, with its 45° cable outlet, can be installed in the smallest spaces. New functional principles and functionality open up a range of new options. The abrasion-resistant lens allows long operating times close to the moving object.



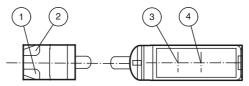
Electrical connection



Pinout



Indicators/operating means



1	Operating display	green
2	Signal display	yellow
3	Emitter	
4	Receiver	

Germany: +49 621 776 4411 fa-info@de.pepperl-fuchs.com

Singapore: +65 6779 9091 fa-info@sg.pepperl-fuchs.com



Technical data

Technical data		
General specifications		
Detection range		2 15 mm
Reference target		standard white, 100 mm x 100 mm
Light source		LED
Light type		modulated visible red light , 630 nm
Black/White difference (6 %/90 %)		< 5 % at 15 mm
Angle deviation		approx. 2 °
Diameter of the light spot		approx. 2 mm at a distance of 15 mm
Angle of divergence		approx. 2 °
Optical face		frontal
Ambient light limit		EN 60947-5-2 : 30000 Lux
Functional safety related parame	ters	
MTTF _d		800 a
Mission Time (T _M)		20 a
Diagnostic Coverage (DC)		0 %
Indicators/operating means		
Operation indicator		LED green, statically lit Power on , short-circuit : LED green flashing (approx. 4 Hz)
Function indicator		LED yellow ON: lights when object is detected
Electrical specifications		
Operating voltage	UB	10 30 V DC , class 2
No-load supply current	I ₀	< 10 mA
Output		
Switching type		NO contact / light on
Signal output		1 PNP output, short-circuit protected, reverse polarity protected, open collector
Switching voltage		max. 30 V DC
Switching current		max. 50 mA , resistive load
Voltage drop	U _d	\leq 1.5 V DC
Switching frequency	f	approx. 800 Hz
Response time		600 µs
Ambient conditions		
Ambient temperature		-25 60 °C (-13 140 °F)
Storage temperature		-30 70 °C (-22 158 °F)
Mechanical specifications		
Housing width		7.5 mm
Housing height		24 mm
Housing depth		11.2 mm
Degree of protection		IP67
Connection		200 mm fixed cable with 3-pin, M8 x 1 connector
Material		
Housing		PC/ABS and TPU
Optical face		glass
Cable		PUR
Installation		Fixing screws , 2 x M2 allen head screws included with delivery
Mass		approx. 20 g
Cable length		200 mm
Compliance with standards and over	directi-	
Directive conformity		
EMC Directive 2004/108/EC		EN 60947-5-2:2007
Approvals and certificates		
UL approval		cULus Recognized, Class 2 Power Source
CCC approval		CCC approval / marking not required for products rated \leq 36 V

MH-R2-01 Mounting aid for R2 series, Mounting bra- cket MH-R2-02 Mounting aid for R2 series, Mounting bra- cket MH-R2-03 Mounting aid for R2 series, Mounting bra- cket MH-R2-04 Mounting aid for R2 series, Mounting bra- cket V3-WM-2M-PUR Cable socket, M8, 3-pin, PUR cable Other suitable accessories can be found at	
 MH-R2-01 Mounting aid for R2 series, Mounting bracket MH-R2-02 Mounting aid for R2 series, Mounting bracket MH-R2-03 Mounting aid for R2 series, Mounting bracket MH-R2-04 Mounting aid for R2 series, Mounting bracket V3-WM-2M-PUR Cable socket, M8, 3-pin, PUR cable Other suitable accessories can be found at 	
MH-R2-01 Mounting aid for R2 series, Mounting bra- cket MH-R2-02 Mounting aid for R2 series, Mounting bra- cket MH-R2-03 Mounting aid for R2 series, Mounting bra- cket MH-R2-04 Mounting aid for R2 series, Mounting bra- cket V3-WM-2M-PUR Cable socket, M8, 3-pin, PUR cable Other suitable accessories can be found at www.pepperl-fuchs.com	Accessories
Mounting aid for R2 series, Mounting bra- cket MH-R2-03 Mounting aid for R2 series, Mounting bra- cket MH-R2-04 Mounting aid for R2 series, Mounting bra- cket V3-WM-2M-PUR Cable socket, M8, 3-pin, PUR cable Other suitable accessories can be found at	Mounting aid for R2 series, Mounting bra-
Mounting aid for R2 series, Mounting bra- cket MH-R2-04 Mounting aid for R2 series, Mounting bra- cket V3-WM-2M-PUR Cable socket, M8, 3-pin, PUR cable Other suitable accessories can be found at	Mounting aid for R2 series, Mounting bra-
Mounting aid for R2 series, Mounting bra- cket V3-WM-2M-PUR Cable socket, M8, 3-pin, PUR cable Other suitable accessories can be found at	Mounting aid for R2 series, Mounting bra-
Cable socket, M8, 3-pin, PUR cable Other suitable accessories can be found at	Mounting aid for R2 series, Mounting bra-

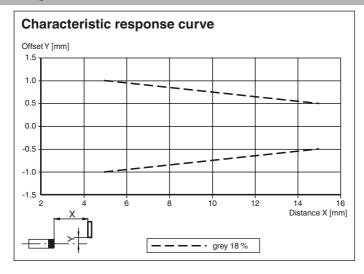
2

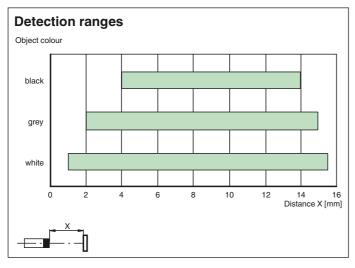
Germany: +49 621 776 4411 fa-info@de.pepperl-fuchs.com

Singapore: +65 6779 9091 fa-info@sg.pepperl-fuchs.com



Curves/Diagrams





Release date: 2017-07-17 13:41 Date of issue: 2017-07-17 267448_eng.xml

Refer to "General Notes Relating to Pepperl+Fuchs Product Information" Pepperl+Fuchs Group USA: +1 330 486 0001 www.pepperl-fuchs.com

fa-info@us.pepperl-fuchs.com

