

### **GN**IIS CE

## **Model Number**

### OBR1000-R3-E0

Retroreflective sensor with polarization filter

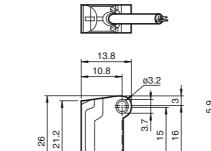
with 2 m fixed cable

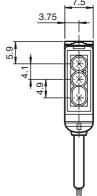
### **Features**

- 45° cable outlet for maximum mounting freedom under extremely tight space constraints
- ٠ Improvement in machine availability with abrasion-resistant, antistatic glass front
- Integrated polarization filter allows the detection of reflective objects
- Extremely long detection range paves ٠ the way for new applications

### **Product information**

The nano sensor has been developed for a broad range of applications. It offers excellent durability and is exceptionally easy to install. The housing is compact and, with its  $45^\circ$ cable outlet, can be installed in the smallest spaces. New functional principles and functionality open up a range of new options. The abrasion-resistant lens allows long operating times close to the moving object.





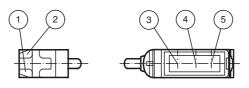


## **Electrical connection**



**Dimensions** 

## Indicators/operating means



[	1	Operating display	green
ł	2	Signal display	yellow
ľ	3	Emitter	-
Ī	4	Receiver 1	
	5	Receiver 2	

Refer to "General Notes Relating to Pepperl+Fuchs Product Information" Pepperl+Fuchs Group www.pepperl-fuchs.com

USA: +1 330 486 0001 fa-info@us.pepperl-fuchs.com

Germany: +49 621 776 4411 fa-info@de.pepperl-fuchs.com

Singapore: +65 6779 9091 fa-info@sg.pepperl-fuchs.com



# Technical data

Technical data					
General specifications					
Effective detection range		0 1 m			
Reflector distance		40 1000 mm			
Threshold detection range		1.4 m			
Reference target		H40 reflector			
Light source		LED			
Light type		modulated visible red light, 630 nm			
Polarization filter		yes			
Angle deviation		approx. 2 °			
Diameter of the light spot		approx. 60 mm at a distance of 800 mm			
Angle of divergence		approx. 2 °			
Optical face		frontal			
Ambient light limit		EN 60947-5-2 : 30000 Lux			
Functional safety related parameters					
MTTFd		800 a			
Mission Time (T <sub>M</sub> )		20 a			
Diagnostic Coverage (DC)		0 %			
Indicators/operating means					
Operation indicator		LED green, statically lit Power on , short-circuit : LED green flas- hing (approx. 4 Hz)			
		LED yellow: lights up when receiving the light beam ; flashes when falling short of the stability control; OFF when light beam is interrupted			
Electrical specifications					
Operating voltage	UB	10 30 V DC , class 2			
No-load supply current	I <sub>0</sub>	< 10 mA			
Input					
Test input		Test of switching function at 0 V			
Output					
Switching type		NO contact / dark on			
Signal output		1 NPN output, short-circuit protected, reverse polarity protected, open collector			
Switching voltage		max. 30 V DC			
Switching current		max. 50 mA, resistive load			
Voltage drop Switching frequency	U <sub>d</sub> f	≤ 1.5 V DC			
Response time	1	approx. 800 Hz 600 µs			
Ambient conditions		000 μ3			
Ambient temperature		-25 60 °C (-13 140 °F)			
Storage temperature		-30 70 °C (-22 158 °F)			
Mechanical specifications		00 70 °C (22 100 °F)			
Housing width		7.5 mm			
Housing height		26 mm			
Housing depth		13.8 mm			
Degree of protection		IP67			
Connection		2 m fixed cable			
Material					
Housing		PC/ABS and TPU			
Optical face		glass			
Cable		PUR			
Mass		approx. 20 g			
Cable length		2 m			
Compliance with standards and directi- ves					
Directive conformity					
EMC Directive 2004/108/EC		EN 60947-5-2:2007			
Approvals and certificates					
UL approval		cULus Recognized, Class 2 Power Source			
CCC approval		CCC approval / marking not required for products rated $\leq$ 36 V			

Accessories

#### MH-R3-01

Mounting aid for sensors from the R3 series, mounting bracket

### MH-R3-02

Mounting aid for sensors from the R3 series, mounting bracket

## MH-R3-03

Mounting aid for sensors from the R3 series, mounting bracket

#### MH-R3-04

Mounting aid for sensors from the R3 series, mounting bracket

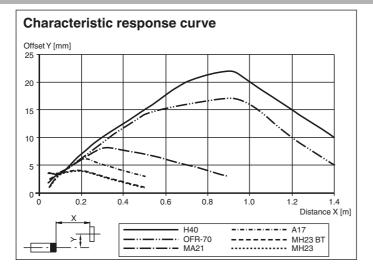
Other suitable accessories can be found at www.pepperl-fuchs.com

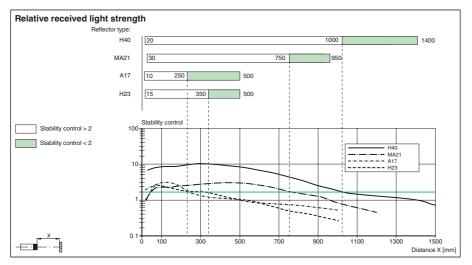
2

Germany: +49 621 776 4411 fa-info@de.pepperl-fuchs.com



# **Curves/Diagrams**





Release date: 2017-09-15 08:57 Date of issue: 2017-09-15 269697\_eng.xml

Refer to "General Notes Relating to Pepperl+Fuchs Product Information" Pepperl+Fuchs Group USA: +1 330 486 0001 www.pepperl-fuchs.com

fa-info@us.pepperl-fuchs.com

