









Model Number

OBE10M-R103-S2EP-IO

Thru-beam sensor with fixed cable

Features

- Miniature design with versatile mounting options
- IO-link interface for service and process data
- Various frequencies for avoiding mutual interference (cross-talk immunity)
- Extended temperature range -40°C ... 60°C
- High degree of protection IP69K

Product information

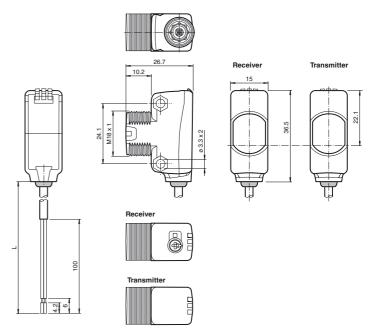
The R103 series miniature optical sensors are the first devices of their kind to offer an end-to-end solution in a small single standard design — from thru-beam sensor through to a distance measurement device. As a result of this design, the sensors are able to perform practically all standard automation tasks.

The entire series enables sensors to communicate via IO-Link.

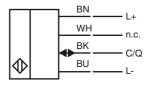
The DuraBeam laser sensors are durable and can be used in the same way as a standard

The use of Multi Pixel Technology gives the standard sensors a high level of flexibility and enables them to adapt more effectively to their operating environment.

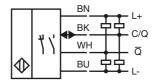
Dimensions



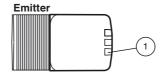
Electrical connection emitter

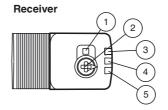


Electrical connection receiver



Indicators/operating means





- Operating indicator
- Light-on/Dark-on switch
- 2 Sensitivity adjuster
- 3 Operating indicator / dark on
- 4 Signal indicator
- Operating indicator / light on

trolom comments		
System components Emitter		OBE10M-R103-S-IO
Receiver		OBE10M-R103-2EP-IO
General specifications		OBETOWI-ITTOO-ZEL -TO
Effective detection range		0 10 m
Threshold detection range		12.5 m
Light source		LED
Light type		modulated visible red light
LED risk group labelling		exempt group
Diameter of the light spot		approx. 65 mm at a distance of 1 m
Angle of divergence		3.7 °
Ambient light limit		EN 60947-5-2 : 30000 Lux
unctional safety related param	eters	
MTTF _d		462 a
Mission Time (T _M)		20 a
Diagnostic Coverage (DC)		0 %
ndicators/operating means		
Operation indicator		LED green: constantly on - power on flashing (4Hz) - short circuit flashing with short break (1 Hz) - IO-Link mode
Function indicator		Yellow LED: Permanently lit - light path clear Permanently off - object detected Flashing (4 Hz) - insufficient operating reserve
Control elements		Receiver: light/dark switch
Control elements		Receiver: sensitivity adjustment
Parameterization indicator		IO link communication: green LED goes out briefly (1 Hz)
lectrical specifications		
Operating voltage	U_B	10 30 V DC
Ripple		max. 10 %
No-load supply current Protection class	I ₀	Emitter: ≤ 14 mA Receiver: ≤ 13 mA at 24 V supply voltage
nterface		IO Link (via C/O min 4)
Interface type Transfer rate		IO-Link (via C/Q = pin 4) COM 2 (38.4 kBaud)
IO-Link Revision		1.1
Min. cycle time		2.3 ms
Process data witdh		Emitter: Process data output: 2 Bit Receiver: Process data input: 2 Bit Process data output: 2 Bit
SIO mode support		yes
Device ID		Emitter: 0x110403 (1115139) Receiver: 0x110303 (111488
Compatible master port type		A
nput		
Test input		emitter deactivation at +U _B
Output		Cilition dodotivation at 10B
Switching type		The switching type of the sensor is adjustable. The default setting is: C/Q - BK: NPN normally open / dark-on, PNP normally closlight-on, IO-Link /Q - WH: NPN normally closed / light-on, PNP normally opedark-on
Signal output		2 push-pull (4 in 1)outputs, short-circuit protected, reverse polarity protected, overvoltage protected
Switching voltage		max. 30 V DC
Switching current		max. 100 mA , resistive load
Usage category	11	DC-12 and DC-13
Voltage drop	U _d f	≤ 1.5 V DC 1000 Hz
Switching frequency Response time	1	0.5 ms
i iooponoo iiiilo		0.0 1110
•		-40 60 °C (-40 140 °F) , fixed cable -25 60 °C (-13 140 °F) , movable cable not appropriate
•		conveyor chains
Ambient conditions		
Ambient conditions Ambient temperature Storage temperature		conveyor chains
Ambient conditions Ambient temperature Storage temperature		conveyor chains
Ambient conditions Ambient temperature Storage temperature Mechanical specifications		conveyor chains -40 70 °C (-40 158 °F)
Ambient conditions Ambient temperature Storage temperature Mechanical specifications Housing width		conveyor chains -40 70 °C (-40 158 °F)
Ambient conditions Ambient temperature Storage temperature Mechanical specifications Housing width Housing height		conveyor chains -40 70 °C (-40 158 °F) 15 mm 36.5 mm
Ambient conditions Ambient temperature Storage temperature Mechanical specifications Housing width Housing height Housing depth		conveyor chains -40 70 °C (-40 158 °F) 15 mm 36.5 mm 26.7 mm
Ambient conditions Ambient temperature Storage temperature Mechanical specifications Housing width Housing height Housing depth Degree of protection		conveyor chains -40 70 °C (-40 158 °F) 15 mm 36.5 mm 26.7 mm IP67 / IP69 / IP69K

Accessories

IO-Link-Master02-USB

IO-Link master, supply via USB port or separate power supply, LED indicators, M12 plug for sensor connection

OMH-R103-01

Mounting bracket

OMH-R101-Front

Mounting Clamp

OMH-R101

Mounting Clamp

OMH-4.1

Mounting Clamp

OMH-ML6

Mounting bracket

OMH-ML6-U

Mounting bracket

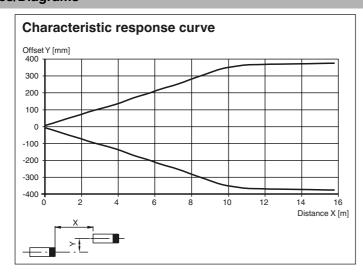
OMH-ML6-Z

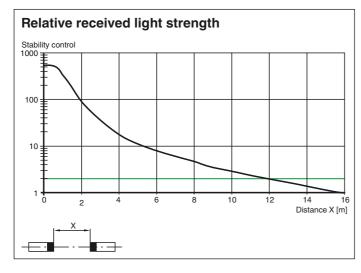
Mounting bracket

Other suitable accessories can be found at www.pepperl-fuchs.com

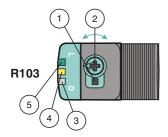
Optical face	PMMA
Mass	Emitter: approx. 38 g receiver: approx. 38 g
Cable length	2 m
Compliance with standards and directives	
Directive conformity	
EMC Directive 2004/108/EC	EN 60947-5-2:2007+A1:2012
Standard conformity	
Product standard	EN 60947-5-2:2007+A1:2012 IEC 60947-5-2:2007 + A1:2012
Standards	UL 60947-5-2: 2014 IEC 61131-9:2013 EN 62471:2008 EN 61131-9:2013
Annual and south at	
Approvals and certificates	
UL approval	E87056, cULus Listed, class 2 power supply, type rating 1

Curves/Diagrams





Functions and Operation



- 1 Light-on / dark-on changeover switch
- 2 Sensing range / sensitivity adjuster
- 3 Operating indicator / dark on
- 4 Signal indicator
- 5 Operating indicator / light on

To unlock the adjustment functions turn the sensing range adjuster / sensitivity adjuster for more than 180 degrees.

www.pepperl-fuchs.com

Release date: 2017-04-04 13:20 Date of issue: 2018-09-19 28447_eng.xml

Sensing Range/ Sensitivity

Turn sensing range / sensitivity adjuster clockwise to increase sensing range / sensitivity.

Turn sensing range / sensitivity adjuster counter clockwise to decrease sensing range / sensitivity.

If the end of the adjustment range is reached, the signal indicator starts flashing with 8 Hz.

Light-on / Dark-on Configuration

Press the light-on / dark-on changeover switch for more than 1 second (less than 4 seconds). The light-on / dark-on mode changes and the operating indicators are activated accordingly.

If you press the light-on / dark-on changeover switch for more than 4 seconds, the light-on /dark-on mode changes back to the original setting. On release of the light-on / dark-on changeover switch the current state is activated.

Restore Factory Settings

Press the light-on / dark-on changeover switch for more than 10 seconds (less than 30 seconds) until all LEDs turn off. On release of the light-on / dark-on changeover switch the signal indicator turns on. After 5 seconds the sensor resumes operation with factory default settings.

After 5 minutes of inactivity the sensing range / sensitivity adjustment is locked. In order to reactivate the sensing range / sensitivity adjustment, turn the sensing range / sensitivity adjuster for more than 180 degrees.

PEPPERL+FUCHS