





Model Number

OBR1500-R3F-E1-0,2M-V31-L

Laser retroreflective sensor with 0.2 m fixed cable and M8 plug, 4-pin

Features

- ٠ Very flat design for direct mounting without mounting bracket
- DuraBeam Laser Sensors durable ٠ and employable like an LED
- Glare protected with polarization filter •
- Very bright, highly visible light spot

16 T® 12 Receiver Emitter 24.5 22 25.5 ø 3.2 3.3 \odot f0 10 ₽

Electrical connection

²₁ ⁴₃



Pinout

Wire colors in accordance with EN 60947-5-2

BN WH BU BK (brown) (white) (blue) (black) 1 2 3 4

Refer to "General Notes Relating to Pepperl+Fuchs Product Information" Pepperl+Fuchs Group www.pepperl-fuchs.com

USA: +1 330 486 0001 fa-info@us.pepperl-fuchs.com

Germany: +49 621 776 4411 fa-info@de.pepperl-fuchs.com



Technical data			Laserlabel
General specifications			
Effective detection range		0 1500 mm	
Reflector distance		60 1500 mm	
Threshold detection range		1800 mm	CLASS 1
Reference target		H40 reflector	LASER
-		LASER LIGHT	PRODUCT
Light source			
Light type		modulated visible red light, 680 nm	
Polarization filter		yes	
Laser nominal ratings			
Note		LASER LIGHT , DO NOT STARE INTO BEAM	CLASS 1
Laser class		1	LASER PRODUCT
Wave length		680 nm	IEC 60825-1: 2007 certified.
Beam divergence		> 5 mrad	Complies with 21 CFR
Pulse length		approx. 3 µs	1040 10 and 1040 11 except for deviations pursuant to
Repetition rate		approx. 16.6 kHz	Laser Notice No. 50,
max. pulse energy		8 nJ	dated June 24, 2007
Angle deviation		approx. 0.5 °	
Object size		typ. starts from 1.5 mm	
Diameter of the light spot		approx. 35 mm at a distance of 2000 mm	
Angle of divergence		approx. 1 °	
Optical face		frontal	CLASS 1
•			
Ambient light limit		EN 60947-5-2 : 30000 Lux	LASER PRODUCT
Functional safety related para	ameters		IEC 60825-1: 2007 certified.
MTTF _d		800 a	Complies with 21 CFR 1040.10 and
Mission Time (T _M)		20 a	1040 11 except for deviations pursuant to
Diagnostic Coverage (DC)		0 %	Laser Notice No. 50, dated June 24, 2007
Indicators/operating means			
Operation indicator		LED green, statically lit Power on , short-circuit : LED green	
Operation indicator		flashing (approx. 4 Hz)	
Function indicator		Receiver: LED yellow, lights up when light beam is free, flashes when falling short of the stability control ; OFF when light beam	Accessories
		is interrupted	REF-H40
Electrical specifications			Reflector, rectangular 47.5 mm x 23.5
Operating voltage	UB	12 24 V	
No-load supply current	I ₀	< 10 mA	mm, mounting holes, fixing strap
Protection class	•0		REF-H23
Output			Reflector with mounting holes
Switching type		NC contact / light on	REF-MH20
Signal output		1 NPN output, short-circuit protected, reverse polarity protected,	
		open collector	Reflector with Micro-structure,
Switching voltage		max. 30 V DC	rectangular 32 mm x 20 mm, mounting
Switching current		max. 50 mA , resistive load	holes
Voltage drop	Ud	≤ 1.5 V DC	
Switching frequency	f	approx. 2 kHz	REF-MH23
Response time		250 μs	Reflector with Micro-structure,
Directive conformity			rectangular 23 mm x 13.8 mm, diagonal
Electromagnetic compatibility			mounting hole
Directive 2014/30/EU		EN 60947-5-2:2007 EN 60947-5-2/A1:2012	mounting note
		LN 00347-3-2.2007 LN 00347-3-2/R1.2012	V31-GM-2M-PUR
Standard conformity			
Standards		EN 60947-5-2:2007 EN 60947-5-2/A1:2012 EN 60825-1:2007	Female cordset, M8, 4-pin, PUR cable
		UL 60947-5-2: 2014	V31-WM-2M-PUR
Ambient conditions			
Ambient temperature		-10 60 °C (14 140 °F)	Female cordset, M8, 4-pin, PUR cable
Storage temperature		-20 70 °C (-4 158 °F)	Other suitable accessories can be found at www.pepperl-fuchs.com
Mechanical specifications			www.nepperl-fuebe.com
Housing width		16 mm	
Housing height		25.5 mm	
Housing depth		4.1 mm	
• •			
Degree of protection		IP67	
Connection		200 mm fixed cable with 4-pin, M8x1 connector	
Material			
Housing		PC (Polycarbonate) and Stainless steel	
Optical face		PMMA	
Cable		PUR	
Mass		approx. 10 g	
Tightening torque, fastening so	rews	1 Nm	
Cable length		200 mm	
- 2010 101.941			
Approvals and certificates			
UL approval		E87056, cULus Recognized, Class 2 Power Source	
CCC approval		CCC approval / marking not required for products rated ≤36 V	
FDA approval		IEC 60825-1:2007 Complies with 21 CFR 1040.10 and 1040.11 except for deviations pursuant to Laser Notice No.	

Refer to "General Notes Relating to Pepperl+Fuchs Product Information". Pepperl+Fuchs Group

www.pepperl-fuchs.com

2

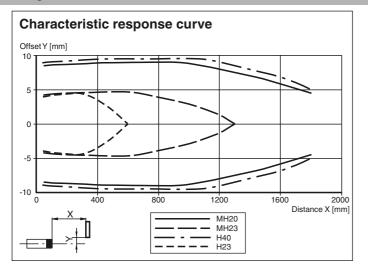
USA: +1 330 486 0001 fa-info@us.pepperl-fuchs.com

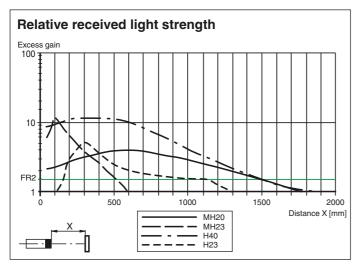
Germany: +49 621 776 4411 fa-info@de.pepperl-fuchs.com

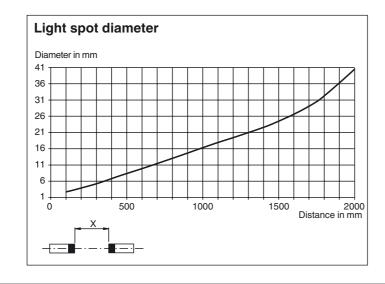
PEPPERL+FUCHS

SENSING

Curves/Diagrams







Laser notice laser class 1

- The irradiation can lead to irritation especially in a dark environment. Do not point at people!
- Maintenance and repairs should only be carried out by authorized service personnel! ٠
- . Attach the device so that the warning is clearly visible and readable.
- The warning accompanies the device and should be attached in immediate proximity to the device. ٠
- Caution Use of controls or adjustments or performance of procedures other than those specified herein may result in hazardous radiation exposure.

Date of issue: 2017-09-26 311820_eng.xml Release date: 2017-09-26 11:38

Refer to "General Notes Relating to Pepperl+Fuchs Product Information" USA: +1 330 486 0001 fa-info@us.pepperl-fuchs.com

Germany: +49 621 776 4411 fa-info@de.pepperl-fuchs.com

Singapore: +65 6779 9091 fa-info@sg.pepperl-fuchs.com

