









Model Number

RL91-54-RT/49/59/73c

Retroreflective sensor with 4-pin, M12 x 1 plastic connector

Features

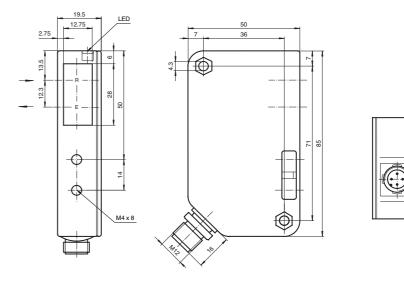
- Retroreflective sensor for singlebeam closing edge protection
- Narrow housing suitable for small gaps
- Sturdy plastic housing
- Various possibilities for mounting
- Version with red light
- Version for supply voltage of up to 30 V DC
- Dark on version

Product information

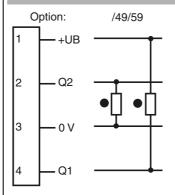
Concentration on the essentials is the hallmark of the 91 series. As ac/dc supply devices, these economical, reliable and easy-to-use photoelectric sensors can be used almost universally. Their narrow design means that they can be used in any environment.

The single-beam photoelectric sensors of the 91 series are suitable for closing-edge monitoring for elevators, barriers and doors, as well as for object detection and object tracking in material handling systems.

Dimensions



Electrical connection

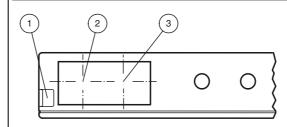


- O = Light on
- = Dark on

Pinout



Indicators/operating means



- Functional display red

Technical data General specifications Effective detection range 0 ... 4 m Reflector distance 0.2 ... 4000 mm Threshold detection range 8 m Reference target H85-2 reflector LFD Light source Light type modulated visible red light Diameter of the light spot approx. 160 mm at a distance of 4000 mm approx. 2.5 Angle of divergence Ambient light limit 90000 Lux Functional safety related parameters 1083.4 a $MTTF_d$ Indicators/operating means Function indicator LED red, flashes when falling short of the stability control **Electrical specifications** 12 ... 30 V DC Operating voltage U_B No-load supply current < 100 mA I_0 Output Switching type dark on 1 NPN, 1 PNP synchronized-switching, short-circuit protected, Signal output reverse polarity protected Switching voltage max. 30 V DC Switching current 200 mA Switching frequency f 25 Hz Response time 20 ms **Ambient conditions** -20 ... 55 °C (-4 ... 131 °F) Ambient temperature

Storage temperature Mechanical specifications

Degree of protection IP65

Connection 4-pin, M12 x 1 connector

Material

Housing Luran Mass 100 g

Compliance with standards and directi-

Standard conformity

Product standard EN 60947-5-2:2007 IEC 60947-5-2:2007

120 00

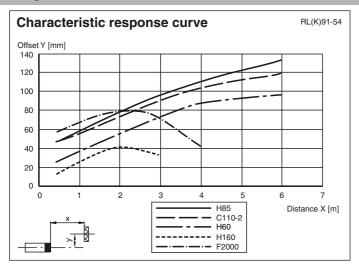
Approvals and certificates

UL approval cULus

CCC approval / marking not required for products rated ≤36 V

-20 ... 75 °C (-4 ... 167 °F)

Curves/Diagrams



Typical applications

- Closing-edge monitoring for elevators, barriers and industrial doors
- Detecting and tracking objects in material handling

Detection area

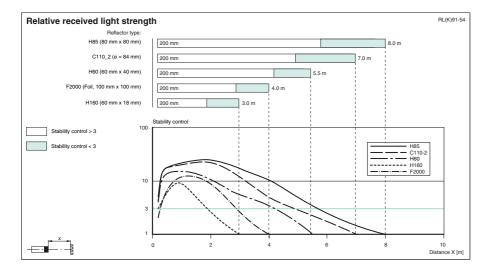


Accessories

OMH-91

Mounting bracket

Other suitable accessories can be found at www.pepperl-fuchs.com



Operating principle

The retroreflective sensor contains the transmitter and receiver in a single housing. The light from transmitter is beamed back from a reflector to the receiver. If an object interrupts the light beam the switching function is initiated.