Flow Sensor 2 × Analog Output

FXFF121

Part Number

mi to- Till


- 2 analog outputs: 4 ... 20 mA
- A single sensor for flow and temperature •
- FDA compliant
- Measurement independent of flow direction and instillation position

Technical Data

Sensor-specific data				
Measuring Range	10400 cm/s			
Temperature of the medium, flow measurement	0125 °C**			
Temperature of the medium, temperature measurement	-25150 °C			
Adjustable Range	10400 cm/s			
Medium	Water			
Measuring error	≤2%			
Response time in case of temperature jump	10 s			
Environmental conditions				
Ambient temperature	-2580 °C			
Storage temperature	-2580 °C			
Mechanical Strength	100 bar			
EMC	DIN EN 61326-1			
Shock resistance per DIN IEC 68-2-27	30 g / 11 ms			
Vibration resistance per DIN IEC 60068-2-6	5 g (102000 Hz)			
Electrical Data				
Supply Voltage	1232 V DC			
Current Consumption (Ub = 24 V)	< 40 mA			
Analog Outputs	2			
Analog Output	420 mA Flow O2 / Temp O1			
Response Time	15 s			
Short Circuit Protection	yes			
Reverse Polarity Protection	yes			
Protection Class	III			
Mechanical Data				
Housing Material	1.4404			
Material in contact with media	1.4404			
Degree of Protection	IP68/IP69K *			
Connection	M12 × 1; 4-pin			
Process Connection	G 1/2"			
Process Connection Length (PCL)	72,5 mm			
Probe Length (PL)	32 mm			
Analog output flow				
Analog output temperature	Ŭ			
Connection Diagram No.	141			
Suitable Connection Technology No.	21			
Suitable Mounting Technology No.	903			

* Tested by wenglor ** The sensors were calibrated and specified for the medium water. Technically, the sensors are suitable for a medium temperature of up to -25 °C. To achieve a temperature below 0 °C, a different medium must be added to the water. This leads to a different measurement result, which is why a use under 0 °C must be tested individually for the mixture used.

weFlux² Flow Sensors with two analog outputs simultaneously measure flow velocity and the temperature of aqueous liquids regardless of position and direction of flow. Advantage: The number of measuring points and the diversity of sensor variants are cut in half, and greatest possible flexibility is assured for installation in closed piping systems. The analysis module is integrated into the compact housing.



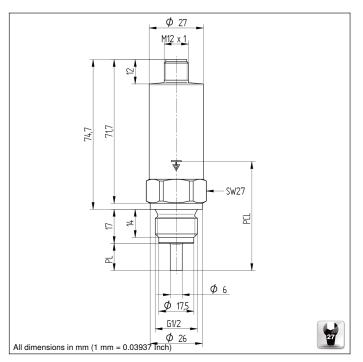
Complementary Products

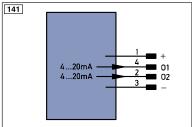
Seal G1/2" ZH5G002 Software

weFlux² InoxSens

Fluid Sensors







Legend PT Platinum measuring resistor ENA Encoder A						
+	Supply Voltage +	nc	not connected	ENB	Encoder B	
-	Supply Voltage 0 V	U	Test Input	AMIN	Digital output MIN	
~	Supply Voltage (AC Voltage)	Ū	Test Input inverted	Амах	Digital output MAX	
А	Switching Output (NO)	W	Trigger Input	Аок	Digital output OK	
Ā	Switching Output (NC)	0	Analog Output	SY In	Synchronization In	
V	Contamination/Error Output (NO)	0-	Ground for the Analog Output	SY OUT	Synchronization OUT	
V	Contamination/Error Output (NC)	BZ	Block Discharge	OLT	Brightness output	
Е	Input (analog or digital)	Awv	Valve Output	м	Maintenance	
Т	Teach Input	а	Valve Control Output +	rsv	reserved	
Z	Time Delay (activation)	b	Valve Control Output 0 V			
S	Shielding	SY	Synchronization		Wire Colors according to DIN IEC 757	
RxD	Interface Receive Path	E+	Receiver-Line	DIN IE		
TxD	Interface Send Path	S+	Emitter-Line	BK	Black	
RDY	Ready	÷	Grounding	BN	Brown	
GND	Ground	SnR	Switching Distance Reduction	RD	Red	
CL	Clock	Rx+/-	Ethernet Receive Path	OG	Orange	
E/A	Output/Input programmable	Tx+/-	Ethernet Send Path	YE	Yellow	
0	IO-Link	Bus	Interfaces-Bus A(+)/B(-)	GN	Green	
PoE	Power over Ethernet	La	Emitted Light disengageable	BU	Blue	
IN	Safety Input	Mag	Magnet activation	VT	Violet	
OSSD	Safety Output	RES	Input confirmation	GY	Grey	
Signal	Signal Output	EDM	Contactor Monitoring	WH	White	
BI_D+/-	Ethernet Gigabit bidirect. data line (A-D)	ENAR5422	Encoder A/Ā (TTL)	PK	Pink	
ENO RS42	Encoder 0-pulse 0-0 (TTL)	ENBR5422	Encoder B/B (TTL)	GNYE	Green/Yellow	

