Inductive Sensor Head

for Extreme Temperature Ranges

INTT012

Part Number

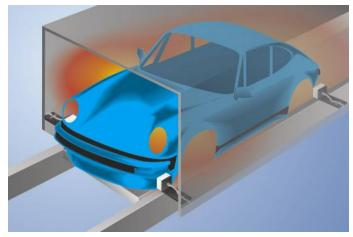


Technical Data

Inductive Data	
Switching Distance	25 mm
Correction Factors Stainless Steel V2A/CuZn/Al	0,81/0,56/0,52
Mounting	non-flush
Mounting A/B/C/D in mm	50/90/50/25
Electrical Data	
Sensor head temperature range	-10250 °C
Temperature Range, Plug on Sensor Head	050 °C
Protection Class	III
Service Life	100000 h
Service Life	10000011
Mechanical Data	10000011
0011100 2110	PTFE (FDA)
Mechanical Data	
Mechanical Data Sensor head material	PTFE (FDA)
Mechanical Data Sensor head material Degree of protection, sensor head	PTFE (FDA) IP60

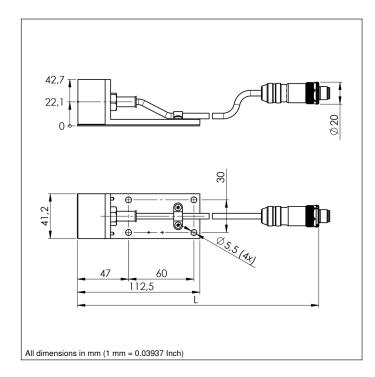
- Long service life of up to 100 000 hours
- Quickly interchangeable sensor head

The sensors consist of a sensor head and an analysis module, and are laid out for use in very hot work environments. Together with unparalleled service life in hot surroundings, large switching distances assure maximum system availability. Easily interchangeable sensor heads with numerous standard cable lengths are additionally available as separate replacement parts. The maintenance function prevents unscheduled system downtime. Thanks to unique, patented technology (DE202011001009), the sensor indicates that it should be replaced during the next scheduled maintenance before its service life expires. Furthermore, the sensor fulfills the DESINA diagnostics function a well.

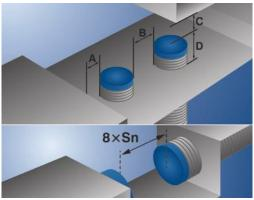


Inductive Sensors





Mounting



Specifications are subject to change without notice

